

Allometric scaling of intraspecific space use

Carolyn M. Rosten, Rodolphe E. Gozlan, Martyn C. Lucas

▶ To cite this version:

Carolyn M. Rosten, Rodolphe E. Gozlan, Martyn C. Lucas. Allometric scaling of intraspecific space use. Biology Letters, 2016, 12 (3), 10.1098/rsbl.2015.0673. hal-01313541

HAL Id: hal-01313541 https://hal.sorbonne-universite.fr/hal-01313541

Submitted on 10 May 2016

HAL is a multi-disciplinary open access archive for the deposit and dissemination of scientific research documents, whether they are published or not. The documents may come from teaching and research institutions in France or abroad, or from public or private research centers.

L'archive ouverte pluridisciplinaire **HAL**, est destinée au dépôt et à la diffusion de documents scientifiques de niveau recherche, publiés ou non, émanant des établissements d'enseignement et de recherche français ou étrangers, des laboratoires publics ou privés.



BIOLOGY LETTERS

rsbl.royalsocietypublishing.org

Research





Cite this article: Rosten CM, Gozlan RE, Lucas MC. 2016 Allometric scaling of intraspecific space use. *Biol. Lett.* **12**: 20150673. http://dx.doi.org/10.1098/rsbl.2015.0673

Received: 4 August 2015 Accepted: 19 February 2016

Subject Areas:

ecology, behaviour

Keywords:

allometry, home range, behaviour, metabolic ecology

Author for correspondence:

Carolyn M. Rosten e-mail: carolyn.rosten@nina.no

Electronic supplementary material is available at http://dx.doi.org/10.1098/rsbl.2015.0673 or via http://rsbl.royalsocietypublishing.org.

THE ROYAL SOCIETY

Animal behaviour

Allometric scaling of intraspecific space use

Carolyn M. Rosten^{1,2}, Rodolphe E. Gozlan³ and Martyn C. Lucas²

¹Norwegian Institute for Nature Research (NINA), Høgskoleringen 9, 7034 Trondheim, Norway ²School of Biological and Biomedical Sciences, Durham University, Science Laboratories, South Road, Durham DH1 3LE, UK

³Institut de Recherche pour le Développement, Unité Mixte de Recherche Biologie des Organismes et Ecosystèmes Aquatiques (IRD 207, CNRS 7208, MNHN, UPMC) Muséum National d'Histoire Naturelle, Paris Cedex 75231, France

(i) CMR, 0000-0002-1117-444X; MCL, 0000-0002-2009-1785

Allometric scaling relationships enable exploration of animal space-use patterns, yet interspecific studies cannot address many of the underlying mechanisms. We present the first intraspecific study of home range (HR) allometry relative to energetic requirements over several orders of magnitude of body mass, using as a model the predatory fish, pike $Esox\ lucius$. Analogous with interspecific studies, we show that space use increases more rapidly with mass (exponent = 1.08) than metabolic scaling theories predict. Our results support a theory that suggests increasing HR overlap with body mass explains many of these differences in allometric scaling of HR size. We conclude that, on a population scale, HR size and energetic requirement scale allometrically, but with different exponents.

1. Introduction

Space-use patterns are a fundamental aspect of animal ecology, with implications including resource acquisition, behavioural interactions (e.g. mate searching, competition) and human–wildlife interactions [1–3]. Home range (HR), or the area used by an animal for daily activities [4], is an empirical measure of space use, known to increase allometrically, since larger bodied individuals require more space to meet their energetic requirements [5]. Substantial research has been conducted into the scaling relationships between body mass, metabolic rate and space use at an interspecific level (e.g. [6]). However, the relationships are not always straightforward, so the underpinning ecological mechanisms remain poorly understood [6] and the direct metabolic interaction with space-use strategy remains elusive.

Early work proposed a directly proportional relationship between HR size and metabolic rate, suggesting that both scaled with body mass (M) at a rate close to $M^{0.75}$ [7]. This led to the conclusion that HR size was a direct reflection of energetic requirement, though recent studies demonstrate the $\frac{3}{4}$ power law of metabolic rate scaling to be far from universal [8]. Empirical studies found a significantly steeper increase in HR size relative to energetic requirements than the theoretical $M^{0.75}$. One leading explanation for the discrepancy is the 'gas model' of Jetz *et al.* [9], which predicts the frequency of interaction, spatial overlap and loss of resources using an equation taken from physics for collisions among gas particles to predict the frequency of interactions of neighbours. With this model, they predicted that while HR size increases at a rate of $M^{0.75}$, daily travel distance for foraging within the HR increases only at a rate of $M^{0.25}$ [8], supported by empirical studies [10]. Consequently, larger individuals cover the full extent of their HR less often, leading to lesser expulsion of competitors and thus greater overlap of HRs. Increased resource sharing ensues, with a related

© 2016 The Authors. Published by the Royal Society under the terms of the Creative Commons Attribution License http://creativecommons.org/licenses/by/4.0/, which permits unrestricted use, provided the original author and source are credited.

requirement for greater relative HR size at larger body size. Further detail is given in [9].

Interspecific animal space-use studies are complicated since factors other than metabolic requirements may be drivers of variability in space-use traits, e.g. latitude or carnivory/herbivory. Marked variation in space use may also occur within species [11], for example, covarying with habitat quality. High-quality habitats are expected to result in small HRs, whereas low productivity habitats are associated with larger HRs [12]. Though within intraspecific studies there will still be factors that could modify space use, investigating intraspecific scaling of HR size within a single, highly size-variable species enables additional consideration of individual behaviour and physiology influences not otherwise possible.

Fishes are the only vertebrate group in which an individual's life history can span eight orders of magnitude in body size [13]. Pike (*Esox lucius*), a freshwater predatory fish, is an ideally suited species for examining scaling of individual space use since, within a single species where juvenile and adult body form and habitat use are similar, pike body size spans several orders of magnitude.

In this study, we address two key questions on space use, employing a detailed dataset of pike space use. First, based on allometric scaling relationships of key space-use attributes, we test whether these variables follow predictions made by theory. Second, we explore some underpinning potential drivers. Specifically, we predict that HR size will scale at a rate greater than required solely by energetic requirements and that daily travel distance will scale at a substantially lower rate.

2. Material and methods

The study was conducted on the River Frome, England (50°419 N; 2°119 W). We measured individual summer HR and mean daily travel distance using radio telemetry of 43 pike ranging in body mass (M) from 7 to 12060 g between June and September 2001-2005. Fish were located at dawn, midday and dusk every day over a 13 day period, resulting in standard summer HR datasets of 39 locations per fish. Armstrong et al. [14] published a scaling relationship of metabolic rate of pike with body mass and we used the log-transformed data from all individuals in that study to generate confidence intervals around the scaling exponent and test for a significant difference between the metabolism and HR scaling exponents. Metabolic data were collected at 15°C, while average summer water temperatures of the River Frome varied between 15 and 17.5°C [15]. Linear regression applied to log-log transformed data (M versus K_{99} , M versus mean daily travel distance and M versus metabolic rate) gave coefficients of the slopes around which confidence limits were generated. This enabled significance testing of the slopes of the different relationships. The back-transformed equation was plotted onto the arithmetic data for assessment of the fit of the power law model on the arithmetic scale. For more information, see the electronic supplementary material, materials and methods. Statistical analysis was conducted in R and Minitab.

3. Results

Both individual HR and mean daily travel distance showed strong allometric scaling (figures 1 and 2). Individual HR size scaled with an exponent of $M^{1.08}$ (linear regression of log-transformed data, p < 0.001), significantly higher (p < 0.05) than $M^{0.75}$ predicted by McNab [7] and $M^{0.80}$ previously measured for pike standard metabolic rate [14]. Thus, the

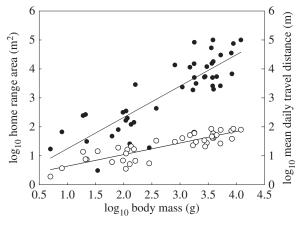
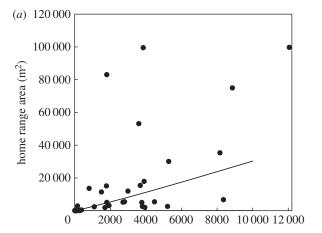


Figure 1. Allometric scaling on the geometric scale between body mass (M, g) and both home range area (m^2) (HR, filled circles), $\log_{10} HR = 0.16 + 1.08 \log_{10} M$ and mean daily travel distance (DTD, open circles) $\log_{10} DTD = 0.24 + 0.40 \log_{10} M$ in pike, *Esox lucius*.



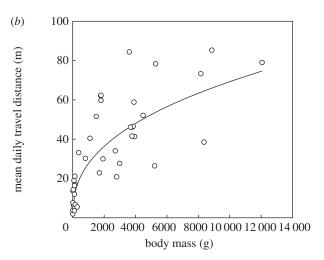


Figure 2. Allometric scaling on the arithmetic scale between body mass (M, g) and (a) home range area (HR, m^2) HR = 1.45 $M^{1.08}$ and (b) mean daily travel distance (DTD, m) DTD = 1,74 $M^{0.40}$ in pike, *Esox lucius*.

trend of HR increasing with body mass more rapidly than predicted by metabolic needs alone, observed in interspecific studies, is demonstrated here for a single species. Mean daily distance travelled scaled as $M^{0.40}$ (figures 1 and 2; linear regression of log-transformed data, p < 0.001), increasing at a much lower relative rate than HR size, indicating a reduced HR traversing frequency for larger individuals. This follows the prediction of the Jetz *et al.* [9] model that a lower allometric increase in daily travel distance leads to a lower extent of traversing the full HR.

Presentation of the power functions plotted on the arithmetic scale is provided in figure 2, while figure 1 demonstrates linearity of the relationship in the log domain.

4. Discussion

Our results suggest that increased HR size leads to greater HR overlap owing to lesser patrolling of the full range area. HR scaling patterns observed in interspecific studies were present within a single species. The two scaling studies of standard metabolic rate in pike found exponents that fell within the higher scaling range typical for teleost fishes [13] (0.80 and 0.82 in [14] and [16], respectively). HR in pike scales with body size at a significantly greater rate than these two higher species-specific exponents, as well as the 0.75 exponent commonly referred to in many interspecific metabolism scaling studies [8].

HR establishment is the result of resource availability, individual behaviour and physiology, and interactions both within and between species (e.g. [3]). We have shown that HR increase with larger body mass is greater than basic energetic requirements might suggest. Jetz et al. [9] proposed that spatial overlap and loss of resources to neighbours were driving the steep allometric increase of HR. Our results support their model, since daily distance travelled increased at a rate of approximately 0.4 compared to a HR scaling exponent of over 1 (figure 1). Thus, larger individuals covered 60% less ground relative to their body size than did smaller individuals. While pike are not territorial and do inhabit overlapping HRs [17], they are known to adapt their behaviour and reduce attack frequencies and prey consumption rates in the presence of conspecifics [18]. Thus, it seems likely that with increasing spatial overlap between conspecifics and a lack of territorial behaviour, there is a need for larger HRs than would be predicted based on metabolic needs alone.

Scaling down to intraspecific studies introduces some challenges from population and individual scale traits such as behavioural syndromes [19]. However, despite these potentially masking factors, the patterns demonstrated interspecifically were also clearly represented within a species, thus opening the opportunity for exploring the mechanisms behind the patterns. Further work with model species exhibiting prolonged growth over several orders of magnitude of body mass while maintaining relatively stable body morphology, as occurs in many post-hatchling reptiles and post-larval fishes, will enable deeper exploration of the mechanisms behind allometric scaling of space use.

We conclude that, on a population scale, an allometric relationship does exist between HR size and energetic requirement, despite individual variation in factors such as resource distribution, behaviour, physiology and interaction.

Ethics. All procedures involving live animals and sample collection described in this manuscript were conducted in accordance with appropriate national and provincial guidelines, permits and regulations. All radio-tagging was carried out under UK Home Office licence project number PPL 60/3260.

Data accessibility. Data are available from the Dryad Digital Repository http://dx.doi.org/10.5061/dryad.n7b7d.

Authors' contributions. M.C.L., R.E.G. and C.M.R. designed and coordinated the study; M.C.L. and C.M.R. conceived the analysis and C.M.R. conducted the analysis and drafted the manuscript and M.C.L. contributed in writing the manuscript. All authors contributed to critical assessment of the results, manuscript revisions and gave final approval for publication. All authors agree to be held accountable for the work performed.

Competing interests. The authors have no competing interests.

Funding. Data collection was supported by the Centre for Ecology and Hydrology Integrated Fund and a NERC LOCAR grant (NER/T/ S2002/00229, PI MCL).

Acknowledgement. We thank many fieldworkers for helping track pike, and Trine-Lise Lorentsen for statistical advice.

References

- 1. Treves A, Ullas Karanth K. 2003 Human-carnivore conflict and perspectives on carnivore management worldwide. Conserv. Biol. 17, 1491-1499. (doi:10. 1111/j.1523-1739.2003.00059.x)
- Börger L, Dalziel BD, Fryxell JM. 2008 Are there general mechanisms of animal home range behaviour? A review and prospects for future research. Ecol. Lett. 11, 637 – 650. (doi:10.1111/j.1461-0248.2008.01182.x)
- Welsh JQ, Goatley CHR, Bellwood DR. 2013 The ontogeny of home ranges: evidence from coral reef fishes. Proc. R. Soc. B 280, 20132066. (doi:10.1098/ rspb.2013.2066)
- Burt WH. 1943 Territoriality and home range concepts as applied to mammals. J. Mammol. 24, 346-352. (doi:10.2307/1374834)
- Isaac NJB, Carbone C, McGill BJ. 2012 Population and community ecology. In Metabolic ecology: a scaling approach (eds RM Sibley, JH Brown, A Kodric-Brown), pp. 77-85. Oxford, UK: John Wiley & Sons, Ltd.
- Pearce F, Carbone C, Cowlishaw G, Isaac NJB. 2014 Space-use scaling and home range overlap in primates. Proc. R. Soc. B 280, 20122122. (doi:10. 1098/rspb.2012.2122)

- McNab BK. 1963 Bioenergetics and the determination of home range size. Am. Nat. 97, 133 - 140. (doi:10.1086/282264)
- Glazier DS. 2010 A unifying explanation for diverse metabolic scaling in animals and plants. Biol. Rev. 85, 111 – 138. (doi:10.1111/j.1469-185X.2009.00095.x)
- Jetz W, Carbone C, Fulford J, Brown JH. 2004 The scaling of animal space use. Science 306, 266-268. (doi:10.1126/science.1102138)
- Garland TJr. 1983 Scaling the ecological cost of transport to body mass in terrestrial mammals. *Am. Nat.* **121**, 571 – 587. (doi:10.1086/284084)
- 11. McGill BJ. 2008 Exploring predictions of abundance from body mass using hierarchical comparative approaches. *Am. Nat.* **172**, 88 – 101. (doi:10.1086/588044)
- 12. South A. 1999 Extrapolating from individual movement behaviour to population spacing patterns in a ranging mammal. Ecol. Model. 117, 343-360. (doi:10.1016/s0304-3800(99)00015-0)
- 13. Killen SS, Costa I, Brown JH, Gamperl AK. 2007 Little left in the tank: metabolic scaling in marine teleosts and its implications for aerobic scope. Proc. R. Soc. B 274, 431-438. (doi:10.1098/rspb.2006.3741)

- 14. Armstrong JD, Priede IG, Lucas MC. 1992 The link between respiratory capacity and changing metabolic demands during growth of northern pike, Esox lucius L. J. Fish Biol. 41, 65-75. (doi:10.1111/ j.1095-8649.1992.tb03869.x)
- Knight CM. 2006 Utilisation of off-river habitats by lowland river fishes. PhD thesis, Durham University, UK.
- Diana JS. 1982 An experimental analysis of the metabolic rate and food utilization of northern pike. Comp. Biochem. Physiol. A Physiol. 71, 395-399. (doi:10.1016/0300-9629(82)90424-8)
- 17. Jepsen N, Beck S, Skov C, Koed A. 2001 Behavior of pike (Esox lucius L.) >50 cm in a turbid reservoir and in a clearwater lake. Ecol. Freshwater Fish 10, 26-34. (doi:10.1034/j.1600-0633.2001.100104.x)
- 18. Nilsson PA, Turesson H, Brönmark C. 2006 Friends and foes in foraging: intraspecific interactions act on foraging-cycle stages. Behaviour 143, 733-745. (doi:10.1163/156853906777791379)
- Nyqvist MJ, Gozlan RE, Cucherousset J. 2012 Behavioural syndrome in a solitary predator is independent of body size and growth rate. PLoS ONE **7**, e31619. (doi:10.1371/journal.pone.0031619)