

# COMPOSITION AND TEMPORAL FLUCTUATIONS OF ICHTHYOPLANKTON COMMUNITY IN THE KORNATI ARCHIPELAGO AND MURTER SEA, EASTERN ADRIATIC

J Dulcic, B Grbec

## ► To cite this version:

J Dulcic, B Grbec. COMPOSITION AND TEMPORAL FLUCTUATIONS OF ICHTHYOPLANK-TON COMMUNITY IN THE KORNATI ARCHIPELAGO AND MURTER SEA, EASTERN ADRIATIC. Vie et Milieu / Life & Environment, 2000, pp.163-170. hal-03186904

## HAL Id: hal-03186904 https://hal.sorbonne-universite.fr/hal-03186904v1

Submitted on 31 Mar 2021

**HAL** is a multi-disciplinary open access archive for the deposit and dissemination of scientific research documents, whether they are published or not. The documents may come from teaching and research institutions in France or abroad, or from public or private research centers. L'archive ouverte pluridisciplinaire **HAL**, est destinée au dépôt et à la diffusion de documents scientifiques de niveau recherche, publiés ou non, émanant des établissements d'enseignement et de recherche français ou étrangers, des laboratoires publics ou privés. VIE ET MILIEU, 2000, 50 (3): 163-170

## COMPOSITION AND TEMPORAL FLUCTUATIONS OF ICHTHYOPLANKTON COMMUNITY IN THE KORNATI ARCHIPELAGO AND MURTER SEA, EASTERN ADRIATIC

field can be explained by temperature and salinity.

## J. DULČIČ, B. GRBEC

Institute of Oceanography and Fisheries-Split, P.O.Box 500, 21000 Split, Croatia

ABSTRACT. - Temporal fluctuations of species composition and abundance of

fish larvae in the Kornati archipelago and Murter Sea were studied over 12 months

from January to December 1990 from seven stations. A total of 2145 larvae,

representing 28 families and 52 species, were collected using two types of plankton nets on each station, "Helgoland" and "Bongo". The community was dominated

numerically by a few species: Sardina pilchardus (29.2%), Engraulis encrasicolus (28.7%), Serranus hepatus (7.5%), Sarpa salpa (5.2%), and Cepola rubescens (4.7%), constituting 75.3% of the total catch. Similarity between patterns in the abundance of the 11 most common species were examined using correlation matrix-based principal component analysis. Results were compared to the abiotic factors leading conclusion that only a low amount of variation in the abundance

ICHTHYOPLANKTON COMPOSITION TEMPORAL FLUCTUATIONS KORNATI ARCHIPELAGO ADRIATIC

ICHTYOPLANCTON COMPOSITION VARIATIONS TEMPORELLES ARCHIPEL KORNATI ADRIATIQUE RÉSUMÉ. – Les variations temporelles de la composition en espèces et de l'abondance des larves de Poissons de l'archipel de Kornati et de la Mer de Murter ont été étudiées pendant 12 mois (janvier-décembre 1990) sur 7 stations. Un total de 2145 larves représentant 28 familles et 52 espèces a été récolté à l'aide de 2 filets différents à chaque station « Helgoland » et « Bongo ». Les espèces dominantes sont Sardina pilchardus (29,2 %), Engraulis encrasicolus (28,7 %), Serranus hepatus (7,5 %), Sarpa salpa (5,2 %) and Cepola rubescens (4,7 %), soit 75 % du total. La similarité d'abondance des 11 espèces les plus communes a été étudiée à l'aide d'une matrice de corrélations (ACP). Les résultats analysés et l'étude des facteurs abiotiques permettent de conclure que la température et la salinité ne peuvent expliquer qu'une faible variation d'abondance.

peuvent expliquer que introduction

and net was towed up to the maximum depth of 5 m bove the bottom, at the vessel speed between 1.5 and 2 knots. Wire angle and tength of time were monitored

A number of studies and a variety of authors have studied the planktonic stages of individual fish species, particularly those of sardine (*Sardina pilchardus* Walb.) and anchovy (*Engraulis encrasicolus* L.) in the Adriatic. However, there is far less papers dealing with the composition and dynamics of individual groups or even of the ichthyoplankton community as a whole.

First joint data on the planktonic stages of the Adriatic fishes were given by Graeffe (1888), Steuer (1910), Stiasny (1910) and Vatova (1928) for the northern Adriatic. Karlovac (1953) provided the data on distribution, numerousness and the time of occurrence of planktonic stages of fish from the families Sternoptychidae, Stomiatidae and Scopelidae for the whole Adriatic. Varangolo (1964) studied the period of the occurrence and hthyoplankton in the area or norman an

seasonal dynamics of the numerousness of larval stages of 21 fish species in the northern Adriatic in 1962-1963. In the course of investigations of the planktonic stages of sardine carried out in the central Adriatic in 1952-1953 period Karlovac (1967) recorded the larval stages of 68 fish species from the plankton. On that occasion this author studied their distribution and dynamics of abundance. Vucetic (1965, 1970, 1971) reported the seasonal and long-term distribution of the total numbers of the larval fish stages in the central Adriatic. The data on the qualitative and quantitative distribution of the larval fish stages in the central Adriatic in 1973 are also available (Regner 1976). Regner (1980, 1982) presented the results of the analysis of annual distribution and longterm fluctuations of the qualitative and quantitative composition of the larval fish stages in the plankton of the Kastela Bay and at the high sea of the central Adriatic for the period from 1970 to 1977, respectively.

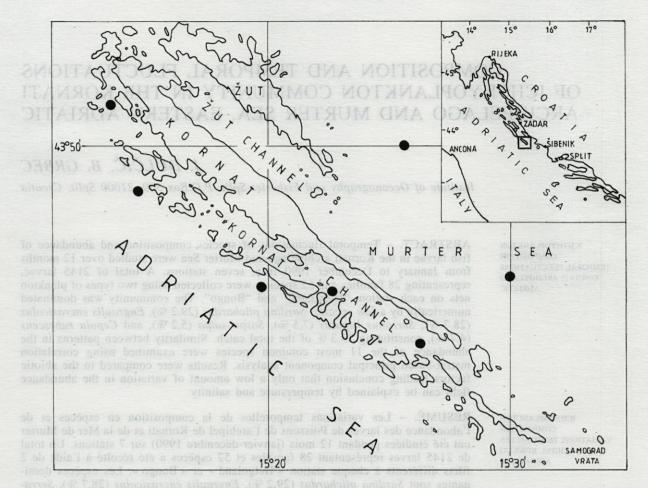


Fig. 1. - Locations of the sampling stations (•) in the Kornati Archipelago and Murter Sea, eastern middle Adriatic.

In the present study we present those data describing the composition and seasonal fluctuations of ichthyoplankton in the area of Kornati Archipelago and Murter Sea, eastern middle Adriatic. The relative importance of temperature and salinity on biotic factors was examined using multivariate techniques.

#### MATERIAL AND METHODS

The Kornati islands lie along the central part of the Croatian coast, between Zadar and Sibenik (Fig. 1). The Kornati Archipelgo covers an area of approximately 224 km<sup>2</sup> and has 141 islands, islets and reefs (Rubić 1952). The Kornati Islands have the most irregular coastlines of any islands in the Mediterranean. Murter Sea covers an area of 210 km<sup>2</sup> (Friganovic 1981) and lies between islands Pasman, Vrgada & Murter on the north, and island Kornat on the south-west (Fig. 1). Stations in study area were located at depths ranging from 35 to 96 m.

Sampling was conducted on a monthly basis from January to December 1990 from seven stations (Fig. 1). Fish larvae were collected using two types of plankton

nets on each station "Helgoland" and "Bongo". The area of mouth aperture of "Helgoland" type is 1.6 m<sup>2</sup> and mesh size 0.516 mm. The net was towed from 35 m depth to surface at a speed of 0.5 m/sec. A plankton net type "Bongo" has mouth openings of 20 cm and 0.250 mm mesh size. Oblique hauls were performed, and net was towed up to the maximum depth of 5 m above the bottom, at the vessel speed between 1.5 and 2 knots. Wire angle and length of line were monitored during the tow. Note that oblique tows will underestimate the densities of organisms which are vertically stratified. Collected organisms were sorted and preserved in 5 % buffered formalin (pH from 8.5 to 9.0). Before being sorted, the material was sedimented for 24 hours in beakers. Fish larvae were afterwards extracted, identified and counted. Larvae and postlarvae were, as a rule, determined up to the species level. In cases when this was not possible they were determined up to the level of family. Temperature and salinity were measured by classical methods at every station before nets hauling. Measurements were taken of both surface and bottom waters.

Temporal fluctuations in community structure, abiotic factors and interactions between these variables were analysed using multivariate techniques: multiple linear regression and principal component analysis (Preisendorfer 1982). Community structure was specified by species richness (D), diversity (H), and evenness (J) using formulae proposed by Margalef (1968), Shannon & Weaver (1949), and Pielou (1966), respectively. The degree of relationship existing between these variables and abiotic factors (temperature and salinity) was determined by  $R^2$ , e.g. the coefficient of multiple determination.

Abundance in the species composition was subject to the correlation matrix-based principal component analysis (PCA) (Preisendorfer 1982) to examine a minimal number of groups (clusters) the variability of which describes the maximum amount of the total variability in the larval fish community. The PCA was performed on the correlation matrix of standardised variables (zero mean and unit standard deviation). We used Bartlett's test (Fulgosi 1988) for testing the significance of the correlation matrix. The significance of extracted principal components (eigenvalues) were tested with Rule N (Overland & Preisendorfer 1982), using Monte Carlo simulation of the random matrix of the same size as the original data matrix. To enhance the interpretation of the components, Varimax orthogonal rotation was applied (Richman 1986).

The relationship of species composition between seven stations was compared using Spearman's rank correlation test on the basis of the yearly catch in terms of number of each individual species. For comparing abiotic factors between seven sampling locations, an ANOVA model was used.

#### **RESULTS AND DISCUSSION**

Analysis of variance revealed significant correlations between temperature and salinity (p < 0.01) among the seven sampling stations, respectively. Mean monthly temperature ranged from 11.8 °C (SD = 0.96) in February to 25.7 °C (SD = 1.53) in August, with no significant difference in temperature between the seven stations. Mean monthly salinity values, however, were more stable (ranging from  $37.42 \pm 0.89$  to  $38.61 \pm 0.51$ psu) (Fig. 2). While sea water temperature shows typically Adriatic seasonal cycles, seasonal cycles in salinity typically for the Adriatic are not evident, mainly because the sampling stations are situated in the coastal area which is strongly influenced by precipitation and evaporation and which is different along the Adriatic from North to South (Grbec et al. 1997).

Spearman's rank correlation coefficients of species composition among the seven stations were highly significant (p = 0.01), indicating that the rank of species composition was similar among sampling stations. So, data for all seven stations were combined. Fifty-two species, representing 28 families, were caught between January and December 1990 (Table I), the number of species was most abundant in June (20) and lowest in February (8). A total of 2145 larvae were collected: the number of individual was higher in August (318), and the lowest in January (109). This finding agrees well with the data of Karlovac (1967) and

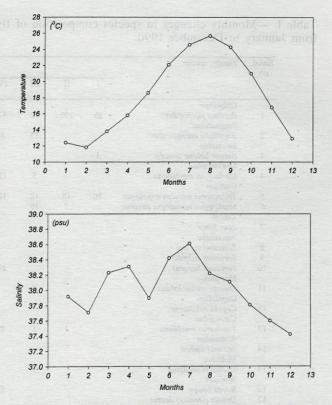


Fig. 2. – Monthly variations in the mean sea water temperature (°C) and salinity (psu) in the Kornati Archipelago and Murter Sea between January and December 1990.

Regner (1980) for the Kastela Bay (eastern middle Adriatic) where the largest number of species of fish larvae may be found in the plankton during the warmer season of the year. Sardina pilchardus (29.2 %), Engraulis encrasicolus (28.7 %), Serranus hepatus (7.5%), Sarpa salpa (5.2%), and Cepola rubescens (4.7 %) comprised 75.3 % of the total catch abundance (Table I). S. pilchardus and E. encrasicolus were the two most dominant species. Therefore the seasonal succession of the occurrence of fish larvae may be divided into two seasons, i.e. sardine in the colder season (November-April), the anchovy in the warmer season (May-October). The similar seasonal succession was also found in the Kastela Bay - eastern central Adriatic (Regner 1980). S. hepatus has the highest abundance from April to August, while the S. salpa abundance was the highest from September to October. C. rubescens has the highest abundance from May to November. This could be correlated with the spawning periods (Jardas 1996) and duration of embryonic development of the mentioned species (Dulcic 1993). The remaining species comprised from 4.2 % to 0.05 % of the total catch. The occurrence time of fish larvae is also given in the Table I. To a certain extent this time is also an indicator of the approximate time of spawning of the adult fish (Regner 1980). Ecological separation of the dominant species by

Serial	Family, species			22	No. Fish larvae									
no.		I	п	ш	IV	v	VI	VII	VIII	IX	x	XI	XII	Total
	Chupeidae			23 2		1001	fue ei	ew no	Disor	com	201000	the st	Ci .9	mabru
1	Sardina pilchardus	89	105	72	37	30					44	59	191	627
	Engraulidae			10	0	10	15	100	215	188	65			616
2	Engraulis encrasicolus			15	8		15		215					010
3	Belonidae Belone belone gracilis	1		- 14				of the					1	2
3	Merlucciidae	-												
4	Merluccius merluccius			5	12							19		46
	Gadidae		-										and m	o bem
5	Trisopterus minutus capelanus		15	12	12								7	56
6	Merlangius merlangus euxinus		7	19										26
7	Zeidae Zeus faber											Usion	00196	2
'	Serranidae											GION	Raina	inn ha
8	Serranus scriba					4	1	2	3					10
9	Serranus cabrilla						2	1						3
10	Serranus hepatus				27	15	29	48	29	10	2			160
	Moronidae													120 35
11	Dicentrarchus labrax			1										1011115
12 .	Cepolidae Cepola rubescens					12	20	10	15	10	18	5 11	5	101
14 -	Carangidae													
13	Trachurus trachurus		1	1	2	1	2	3						10
	Sciaenidae													
14	Sciaena umbra								160				00,00	18.1 0
15	Mullidae							0	cies.			h ind	if eac	
15	Mullus surmuletus Sparidae							0001	ninga				es be	010151
16	Boops boops				5	1					- be	28 184		
17	Dentex (Dentex) dentex					1								1
18	Diplodus annularis						15	20	31	6	-			72
19	Diplodus vulgaris											2	1	3
20 21	Diplodus sargus sargus				1	1	2			0123	5	214 (		4
21 22	Diplodus puntazzo Sparus aurata	2									3	1	1	3
23	Sarpa salpa	*				18	10				24	48	12	112
24	Pagellus erythrinus					1	1							2
25	Oblada melanura			5	3	4								12
math	Centracanthidae		- (-1.0)	Reene			) 71	salin	bus					108 01
26 27	Spicara smaris						1291	200	5		6	2	2	14
41	Spicara maena Labridae			Isiab A							0	Idino		10
28	Labrus merula		EVac.		1									1
29	Symphodus tinca	102632					1							1
30	Symphodus ocellatus						erein	100						11(0
31	Symphodus cinereus			airs h		0.60	IS. M	fation	2 115	52, 91				1
32	Coris julis Pomacentridae					-812	ene	4 919	N .15	rewo				9
33	Chromis chromis					5	42	10	3					60
	Scombridae													
34		lonitor		2							# 502			3
35	Scomber japonicus							:850D		ovo	is los			AL
36	Thunnus thynnus thynnus Gobiidae	1.70		and a second		8	22	1 15	10	2 6	6	2	9	3 90 -
37	Gobiidae Callionymidae	2.0	419	00000	3									90 -
38	Callyonimus maculatus		9.1.21	4	7									12
39	Blenniidae		(ino	A-160		11	3	4	2			61280	) SII}	20
	Mugilidae													d ba
40	Chelon labrosus			a the							i am	ats in	1	1 3
41	Liza aurata		01108	2							101			3
42	Atherinidae Atherina hepsetus	(9,91) D											1	2
44	Scorpaenidae	indanc	ida 1				10 2						1 2 1	sarma.
43	Scorpaena porcus							si lie						
44	Scorpaena scrofa						1							
-901	Triglidae													
45	Trigloporus lastoviza		ance	2										2
	Citharidae			feino					HIS					
46	Citharus linguatula								1	1				2
47	Bothidae	and the last		-										
47 48	Arnoglossus laterna Bothus podas podas	2	4		1		116	2						14
0 0	Soleidae			e gain							901	1		2
49	Solea vulgaris	1									: (20)		100	2
50	Buglossidium luteum				1								1 01	111 1
51	Monochirus hispidus										1	1		2
	Lophiidae		51.016											
52	Lophius piscatorius						1							0.150

Table I. – Monthly changes in species composition of fish larvae collected in Kornati Archipelago and Murter Sea from January to December 1990.

recruitment timing resulted in the fact that species did not compete one with the other for the same niche (Tzeng & Wang 1992). Temporal staggering of recruitment may be a mechanism for reducing possible interspecific competition, as has been observed in other fish communities (Doherty 1991). Segregation of some sparid species, for example, was seasonal in Kornati archipelago and Murter Sea since they recruit at different times of the year (D. sargus sargus in spring; O. melanura during summer; S. salpa during autumn; D. puntazzo at the beginning of autumn; D. vulgaris at the beginning of winter). Distribution of fish larvae is strongly affected by spawning seasonality, egg production variability, predation on eggs and larvae, larval starvation, duration of planktonic life, oceanographic features affecting plankton production, larval transport and competition (Richardson et al. 1980, Lasker 1985). The spawning strategies of fishes, the means of introducing the eggs or larvae to the plankton community, and the strategies for ensuring dispersal to new areas are quite numerous. The different combinations of spawning strategies in fish and the methods used to carry the eggs and larvae to the plankton give diverse but distinct patterns to plankton groups (Leiby 1986). These life-history strategies of fishes must be compatible with environmental features for species to persist, since the number of strategies meeting these requirements is finite, several species may converge on the same strategy; a consequence of these adaptive convergences is the formation of ichthyoplankton assemblages (McGowen 1993). Primary determinants of ichthyoplankton assemblage structure undoubtedly include mode, location, timing, duration and intensity of spawning by adults (Rakocinski et al. 1996). Aspects of larval biology, however, like planktonic stage duration (including stage duration, growth rates, and size at transformation) and transport mechanisms (including advection and mixing processes), also influence assemblage structure (Richardson et al. 1980). Recent studies that interpret ichthyoplankton community structure in terms of adult characteristics often find spatially heterogeneous distributions of larvae that are attributable to adult characteristics (Drake & Arias 1991a; Yoklavich et al. 1992). Some scientists even find interactions between adult reproductive models and larval biology may help explain spatial heterogeneity in ichthyoplankton community structure. For example, larval fish distribution in a small California estuary differed between inland and near-ocean stations in accordance with reproductive modes of constituent fishes and hydrographic conditions (Yoklavich et al. 1992). In another geographical region, Drake & Arias (1991) found that a shallow coastal inlet in southwestern Spain served primarily as a nursery for coastal pelagic spawners, and secondarily for benthic egg spawners and pouch brooder species.

Knowing geographical locations of spawning adults can also help to explain spatial heterogeneity in ichthyoplankton community structure. Spatial and seasonal spawning behaviour of adults plays the key role in formation of ichthyoplankton communities. Mechanisms that may maintain ichthyoplankton community at islands include boundary layers, small scale frontal dynamics, tidal currents, topographically produced eddies, seasonally reduced on variable currents, and regions of no or returning flow. Behaviour of larvae particularly that affecting vertical distribution, can modify the influences of these mechanisms. The integrity of community can be disrupted by both biotic and abiotic factors (Boehlert & Mundy 1993). An abundant ichthyofauna was recorded from 141 localities of the areas of Kornati Islands and Murter Sea: 160 species and subspecies which make up 39.5 % of all known species and subspecies of the Adriatic Sea (Jardas et al. 1995). So, we collected larvae from 32.5 % of recorded adult species and subspecies in area of study. It is possible that sampling design (our choice in number of surveys, specific locations, type of net) could partially influence the results. The overall value of richness D was 6.65, ranging from 1.42 in February to 3.67 in June. H' values fluctuated from 0.74 in September to 2.31 in May and June, with an overall value of 2.25. J' ranged from 0.35 in December and January to 0.84 in May. Mean monthly variations in these biotic factors are presented in Fig. 3. These values could be comparable with values obtained in studies performed in similar areas bays and estuaries. Drake & Arias (1991) reported that mean H' value fluctuated from 0.77 to 1.08, and mean J' value from 0.29 to 0.46 for different sample fish groups in a shallow tidal channel of Cadiz Bay. The overall value of richness D fluctuated from 1.17 to 3.47, mean H' value from 1.19 to 2.36, while mean J' value from 0.57 to 0.80 for intertidal fish community in nortwestern Arabian Gulf (Ali & Hussain 1990). Therefore, we can suppose that the overall high richness values of ichthyoplankton community in Kornati archipelago underline the possible importance of the area as a nursery and spawning ground for several local species.

The relationship between abiotic factors such as temperature and salinity (included in model as independent variables) and the biotic factors (number of species, number of individuals, diversity and abundances: dependent variables) was analysed using multiple linear regression models. The significance level for the variables included in the model was set at p < 0.05. Results indicated that variations in abiotic factors could predict more than 80 % of monthly variations in number of species mainly because of the interaction affect of temperature and salinity. Variation in number of individuals showed significant correlations with temperature (R = 0.6722; p = 0.017), while va-

Rank no	. Serial no.	Species	Temperature	Salinity	R <sup>2</sup>	'P
and stand	Mage 1000	Sardina pilchardus	-0.78*	-0.64*	0.84	0.0001
2	2 1	Engraulis encrasicolus	0.78*	-0.17	0.66	0.01
3	2 m 2 m 4	Merluccius merluccius	-0.03	-0.17	0.05	0.789
4	5	Trisopterus minutus capelanus	-0.90*	0.66*	0.82	0.0001
5	6	Merlangius merlangus euxinus	-0.56	0.43	0.32	0.18
6	10	Serranus hepatus	0.46	0.71*	0.74	0.002
7	12	Cepola rubescens	0.84*	-0.53	0.71	0.004
8	- 18	Diplodus annularis	0.64*	0.31	0.62	0.01
9	23	Sarpa salpa	0.39	-0.63*	0.39	0.106
10	33	Chromis chromis	0.12	0.36	0.24	0.289
district 11 ac	37	Gobiidae	0.42	0.25	0.38	0.114

Table II. – Coefficient of multiple determination  $(R^2)$  identifying the association according to rank of the 11 most dominant species (abreviations in parentheses) with temperature and salinity.

riation in number of species with salinity (R =0.5866; p = 0.045). The positive and statistically significant correlation coefficient between the number of individuals and temperature showed that the numbers of larval stages is objectively high at higher temperatures. Namely, since the development and growth of the larval stages of fish as well as those of all the poikilotherms, are higher at higher temperature, their probability of occurrence at higher temperatures is lower than when their development lasts longer. Therefore their increased numerousness at higher temperatures in the Kornati archipelago and Murter Sea may be held to be a real consequence of the higher production of eggs and probably lower mortality rates. This was to be expected since it is known that the number of species of fish of Mediterranean-Atlantic and circumtropical zoogeographical origin exceeds to a considerable extent the number of Mediterranean-borreal and Arctic-borreal species in the Adriatic (Regner 1980). Results also suggests that about 70 % of the variability associated with monthly fluctuations in diversity could be predicted by the temperature. These results indicated that even if there is a temperature "controlling" monthly fluctuations of number of species and diversity, derivation of a non-zero association between these biotic factors and sea water temperature does not necessarily imply a causal relationship. In temperate seas such as the Adriatic, most species have internalised their biological cycles according to seasonal patterns. They spawn or settle in a quite short and well defined period of the year. So, abundances of many species were positively or negatively correlated with sea water temperature (Table II), because they settle during the hot or cold season. This is the reason why multilinear correlation coefficients between the number of individuals and water temperature are nonsignificant. Based on the multiple linear regression model it was found that five of 11 common species were positively (E. encrasicolus, C. rubescens, and D. annularis) or negatively (S. pilchardus and T. m. capelanus) correlated with temperature, indicating that timing

for settling of the individual species is different. Two species were correlated positively (T. m. capelanus and S. hepatus) and also two species (S. pilchardus and S. salpa) negatively with salinity.

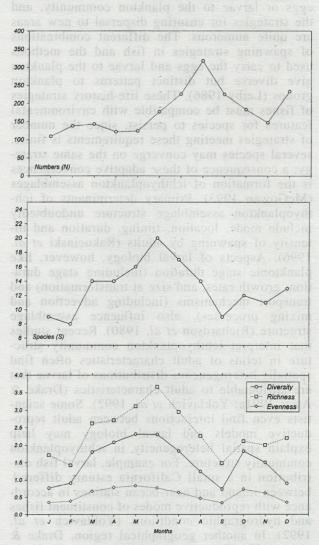
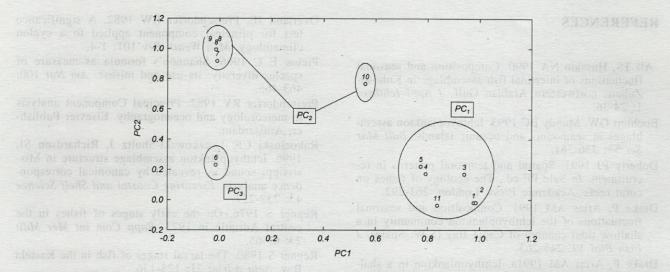


Fig. 3. – Monthly variations in the number of individuals (N), number of species (S), richness, diversity and evenness in the Kornati Archipelago and Murter Sea between January and December 1990.

#### ICHTHYOPLANKTON FLUCTUATIONS IN EASTERN ADRIATIC





The number of species, abundances and indices of species richness and diversity of the community of fish larvae and juveniles in the Tanshui river estuary were positively correlated with temperature and salinity (Tzeng & Wang 1992).

To consider which species, or group of species, contributes significantly to the community structure, principal component analyses were performed. According to nonsignificance of the correlation matrix (Bartlett's test) for 11 common species, PC analysis was done. Correlation matrix was significant for p = 0.05. Three principal components together describe 91.12 % of the total abundance variance: PC<sub>1</sub> contributes with 52.56 %, PC2 with 29.59 %, and PC3 with 8.96 %. When using only percentages of total variances it is difficult to choose the number of PCs with significant meanings. Therefore, Rule N was applied. The first three PCs are significant because the eigenvalues of the real data matrix are smaller than those of the random data matrix. On the basis of the distribution of rotated loadings it was possible to distinguish three groups (Fig. 4). PC1 has the highest loadings for Sardina pilchardus, Engraulis encrasicolus, Merluccius merluccius, Trisopterus minutus capelanus, Merlangius merlangus euxinus and family Gobiidae. In the case of  $PC_2$ , four species were grouped: Cepola rubescens, Diplodus annularis, Sarpa salpa and Chromis chromis.  $PC_3$  has the highest loading just for Serranus hepatus. It is difficult to explain species arrangement according to PC loadings. However, species in the case of PC1 are species which were generally abundant and all of them (except Gobiidae) are offshore spawners and temporary residents. PC<sub>2</sub> has the highest loadings for species

which are benthic species and permanent residents (mostly in coastal region, except *C. rubescens*) and characterised by a similar reproduction time (Jardas 1996). Most of the temporary resident species caught in this study, could be classified into two main groups: autumn-winter egg spawners and pouch-broader species. The main exception was a small group of early summer planktonic egg-spawners (for example, *E. encrasicolus*).

Scores of the first three principal components were compared with sea water temperature and salinity showing that significant linear correlation was found between temperature and PC<sub>1</sub> and salinity and PC<sub>1</sub> scores (p < 0.0001, r = 0.91; p < 0.037, r = 0.61).

Unfortunately, we don't have any data about the primary production and zooplankton volume for this area even though some correlation between both number of species and individuals with mentioned parameters could probably exists. This correlation was confirmed for the area of Kastela Bay and station Stoncica (high sea in the easterm middle Adriatic) (Regner 1980, 1982).

Preliminary results of the present study provide a basis for establishing the temporal and spatial patterns of recruitment in various fish species. Following this study, we recommended long-term research to establish wether the correlation between biotic factors and temperature really exists. This should be done after estimating seasonal patterns from both data sets. Further work is needed to elucidate which additional aspects (primary production, zooplankton volume, dissolved oxygen, currents) may influence the distribution and abundance of ichthyoplankton community in the Kornati archipelago and Murter Sea.

169

### REFERENCES

- Ali TS, Hussain NA 1990. Composition and seasonal fluctuations of intertidal fish assemblage in Kohr-al-Zubair, nortwestern Arabian Gulf. J Appl Ichthyol 1: 24-36.
- Boehlert GW, Mundy BC 1993. Ichthyoplankton assemblages at seamounts and oceanic islands. *Bull Mar Sci* 53: 336-361.
- Doherty PJ 1991. Spatial and temporal patterns in recruitment. *In* Sale PF ed., The ecology of fishes on coral reefs. Academic Press, London: 261-292.
- Drake P, Arias AM 1991. Composition and seasonal fluctuations of the ichthyoplankton community in a shallow tidal channel of Cadiz Bay (S.W. Spain). J Fish Biol 39: 245-263.
- Drake P, Arias AM 1991a. Ichthyoplankton in a shallow-inlet of the South-Western coast of Spain: Factors contributing to colonization and retention. *Estuarine, Coastal and Shelf Science* 32: 347-364.
- Dulcic J 1993. Istrazivanje sastava i brojnosti ihtioplanktona u srednjem Jadranu. *Morsko ribarstvo* 3: 73-79.
- Friganovic M 1981. Murtersko more. *In* Pomorska enciklopedija 5. JLZ, Zagreb, 120 p.
- Fulgosi A 1988. Faktorska analiza, skolska knjiga Zagreb, 120 p.
- Graeffe E 1888. übersicht der Seethierfauna des Golfes von Triest webst Notizen über Vorkommen, Ubensweise, Erscheinungs und Fortpflanzungszeit der einzelnen Arten. Pisces 4. Arb Zool Inst 7: 445-470.
- Grbec B, Beg-Paklar G, Morović M 1997. On the evaporation problem over the Adriatic Sea. Acta Adriat 38: 69-77.
- Jardas I 1996. Jadranska ihtiofauna, skolska knjiga, Zagreb, 553 p.
- Jardas I, Pallaoro A, Zavodnik D 1995. Ihtiofauna podrucja Kornata i Murterskog mora. In Nacionalni park Kornati. Prirodna podloga, zastita, drustveno i gospodarsko valoriziranje. 2-7.10.1995: 353-369.
- Karlovac J 1953. Sternoptychidae, Stomiatidae and Scopelidae in the Adriatic Sea. *Izvjea Reports* 5 (2/3): 1-44.
- Karlovac J 1967. Etude de l'écologie de la sardine *Sardina pilchardus* Walb. dans la phase planctonique de sa vie en Adriatique moyenne. *Acta Adriat* 13: 1-112.
- Lasker R 1985. What limits clupeoid production ? Can J Fish Aquat Sci 42: 31-38.
- Leiby MM 1986. Life history and ecology of pelagic fish eggs and larvae. *In* Steidinger K A, Walker LM ed. Marine plankton life cycle strategies. CRC Press, Inc. Boca Raton Florida, 158 p.
- Margalef R 1968. Perspectives in ecology theory. University of Chicago Press, Chicago.
- McGowen GE 1993. Coastal ichthyoplankton assemblages with emphasis in the southern California Bight. *Bull Mar Sci* 53: 692-722.

- Overland JE, Preisendorfer RW 1982. A significance test for principal component applied to a cyclon climatology. *Mon Weath Rev* 101: 1-4.
- Pielou E C 1966. Shannon's formula as measure of species diversity: its use and misuse. Am Nat 100: 463-465.
- Preisendorfer RV 1982. Principal Component analysis in meteorology and oceanography. Elsevier Publisher, Amsterdam.
- Rakocinski CF, Lyczkowski-Shultz J, Richardson SL 1996. Ichthyoplankton assemblage structure in Mississippi sound as revealed by canonical correspondence analysis. *Estuarine Coastal and Shelf Science* 43: 237-257.
- Regner S 1976. On the early stages of fishes in the central Adriatic in 1973. *Rapp Com int Mer Mdit* 23: 63-65.
- Regner S 1980. The larval stages of fish in the Kastela Bay. Acta Adriat 21: 123-136.
- Regner S 1982. Istrazivanja sastava i brojnosti larvalnih stadija riba u planktonu otvorenog mora srednjeg Jadran. *Studia Marina* 11-12: 45-60.
- Richardson SL, Laroche JL, Richardson MD 1980. Larval fish assemblages and associations in the northeast Pacific Ocean along the Oregon coast, winter-spring 1972-1975. *Estuarine and Coastal Marine Science* 11: 671-699.
- Richman MB 1986. Rotation of principal component. J Climatol 3: 293-335.
- Rubic J 1952. Kornati. Morsko ribarstvo 7-8: 131-132.
- Shannon C E, Weaver C 1949. The mathematical theory of communication. University of Illinois Press, Urbana.
- Steuer A 1910. Planktokunde. Leipzig, 723 p.
- Tzeng WN, Wang YT 1992. Structure, composition and seasonal dynamics of the larval and juvenile fish community in the mangrove estuary of Tanshui River. Taiwan. *Mar Biol* 113: 481-490.
- Varangolo S 1964. Calendario di comparse de uova pelagiche di Teleostei marini nel plancton di Chioggia. Arch Oceanogr Limnol 13: 240-279.
- Vatova A 1918. Compendio della Flora e fauna del mare Adriatico presso Rovigno. Mem R Com Talasogr: 1-143.
- Vucetic T, 1965. Long-term observations of zooplankton fluctuations in the Bay of Kastela. *Proc* gen Fish Coun Medit 8: 261-265.
- Vucetic T 1970. Fluktuacije zooplanktona u srednjem Jadranu. Pomorski zbornik 8: 867-881.
- Vucetic T 1971. Fluctuation à long-terme du macrozooplancton dans l'Adriatique central: œufs de Sardina pilchardus Walb., d'Engraulis encrasicolus L. et larves de différents poissons. Arch Oceanogr Limnol 17: 141-156.
- Yoklavich MM, Stevenson M, Cailliet GM 1992. Seasonal and spatial patterns of ichthyoplankton abundance in Elkhorn Slough, California. *Estuarine Coastal and Shelf Science* 34: 109-126.

Reçu le 31 mai 1999, received May 31, 1999 Accepté le 23 mai 2000, accepted May 31, 2000