

# Predictable Variations of the Carbon Sinks and Atmospheric CO2 Growth in a Multi-Model Framework

T. Ilyina, H. Li, A. Spring, W. A Müller, Laurent Bopp, M. O Chikamoto, Gokhan Danabasoglu, M. Dobrynin, J. Dunne, F. Fransner, et al.

# ▶ To cite this version:

T. Ilyina, H. Li, A. Spring, W. A Müller, Laurent Bopp, et al.. Predictable Variations of the Carbon Sinks and Atmospheric CO2 Growth in a Multi-Model Framework. Geophysical Research Letters, 2021, 48 (6), pp.e2020GL090695. 10.1029/2020gl090695 . hal-03209098

# HAL Id: hal-03209098

https://hal.sorbonne-universite.fr/hal-03209098v1

Submitted on 27 Apr 2021

**HAL** is a multi-disciplinary open access archive for the deposit and dissemination of scientific research documents, whether they are published or not. The documents may come from teaching and research institutions in France or abroad, or from public or private research centers.

L'archive ouverte pluridisciplinaire **HAL**, est destinée au dépôt et à la diffusion de documents scientifiques de niveau recherche, publiés ou non, émanant des établissements d'enseignement et de recherche français ou étrangers, des laboratoires publics ou privés.



# **Geophysical Research Letters**

# <del>-</del>

## RESEARCH LETTER

10.1029/2020GL090695

## **Key Points:**

- Predictive skill of the global ocean carbon sink due to initialization is up to 6 years for some models, with longer regional predictability in single models
- Predictive skill due to initialization for the land carbon sink of up to 2 years is primarily maintained in the tropics and extra-tropics
- Anomalies of atmospheric CO<sub>2</sub> growth rate are predictable up to 2 years and are limited by the land carbon sink predictability horizon

### **Supporting Information:**

· Supporting Information S1

#### Correspondence to:

T. Ilyina, tatiana.ilyina@mpimet.mpg.de

### Citation:

Ilyina, T., Li, H., Spring, A., Müller, W. A., Bopp, L., Chikamoto, M. O., et al. (2021). Predictable variations of the carbon sinks and atmospheric CO<sub>2</sub> growth in a multi-model framework. *Geophysical Research Letters*, 48, e2020GL090695. https://doi.org/10.1029/2020GL090695

Received 4 SEP 2020 Accepted 19 DEC 2020

© 2020. The Authors.

This is an open access article under the terms of the Creative Commons Attribution-NonCommercial-NoDerivs License, which permits use and distribution in any medium, provided the original work is properly cited, the use is non-commercial and no modifications or adaptations are made.

# Predictable Variations of the Carbon Sinks and Atmospheric CO<sub>2</sub> Growth in a Multi-Model Framework

T. Ilyina<sup>1</sup>, H. Li<sup>1</sup>, A. Spring<sup>1,2</sup>, W. A. Müller<sup>1</sup>, L. Bopp<sup>3</sup>, M. O. Chikamoto<sup>4</sup>, G. Danabasoglu<sup>5</sup>, M. Dobrynin<sup>6</sup>, J. Dunne<sup>7</sup>, F. Fransner<sup>8</sup>, P. Friedlingstein<sup>9</sup>, W. Lee<sup>10</sup>, N. S. Lovenduski<sup>11</sup>, W.J. Merryfield<sup>10</sup>, J. Mignot<sup>12</sup>, J.Y. Park<sup>13</sup>, R. Séférian<sup>14</sup>, R. Sospedra-Alfonso<sup>10</sup>, M. Watanabe<sup>15</sup>, and S. Yeager<sup>5</sup>

<sup>1</sup>Max Planck Institute for Meteorology, Hamburg, Germany, <sup>2</sup>International Max-Planck Research School of Earth System Modelling, Hamburg, Germany, <sup>3</sup>LMD-IPSL, CNRS, Ecole Normale Supérieure/PSL Res. Univ, Ecole Polytechnique, Sorbonne Université, Paris, France, <sup>4</sup>Institute for Geophysics, Jackson School of Geosciences, University of Texas at Austin, Austin, TX, USA, <sup>5</sup>National Center for Atmospheric Research, Boulder, CO, USA, <sup>6</sup>Deutscher Wetterdienst (DWD), Hamburg, Germany, <sup>7</sup>NOAA/OAR Geophysical Fluid Dynamics Laboratory, Princeton, NJ, USA, <sup>8</sup>Geophysical Institute, University of Bergen, and Bjerknes Centre for Climate Research, Bergen, Norway, <sup>9</sup>College of Engineering, Mathematics and Physical Sciences, University of Exeter, Exeter, UK, <sup>10</sup>Canadian Centre for Climate Modelling and Analysis, Environment and Climate Change Canada, Victoria, British Columbia, Canada, <sup>11</sup>Department of Atmospheric and Oceanic Sciences and Institute of Arctic and Alpine Research, University of Colorado, Boulder, CO, USA, <sup>12</sup>LOCEAN, Sorbonne Universites/IRD/CNRS/MNHN, Paris, France, <sup>13</sup>Department of Earth and Environmental Sciences, Jeonbuk National University, Jeollabuk-do, Republic of Korea, <sup>14</sup>CNRM, Université de Toulouse, Météo-France, CNRS, Toulouse, France, <sup>15</sup>Research Institute for Global Change, Japan Agency for Marine-Earth Science and Technology (JAMSTEC), Yokohama, Japan

**Abstract** Inter-annual to decadal variability in the strength of the land and ocean carbon sinks impede accurate predictions of year-to-year atmospheric carbon dioxide (CO<sub>2</sub>) growth rate. Such information is crucial to verify the effectiveness of fossil fuel emissions reduction measures. Using a multi-model framework comprising prediction systems initialized by the observed state of the physical climate, we find a predictive skill for the global ocean carbon sink of up to 6 years for some models. Longer regional predictability horizons are found across single models. On land, a predictive skill of up to 2 years is primarily maintained in the tropics and extra-tropics enabled by the initialization of the physical climate. We further show that anomalies of atmospheric CO<sub>2</sub> growth rate inferred from natural variations of the land and ocean carbon sinks are predictable at lead time of 2 years and the skill is limited by the land carbon sink predictability horizon.

**Plain Language Summary** Variations of the natural land and ocean carbon sinks in response to climate variability strongly regulate year-to-year variations in the growth rate of atmospheric carbon dioxide (CO<sub>2</sub>). Information on the near-term evolution of the carbon sinks and CO<sub>2</sub> in the atmosphere is necessary to understand where the anthropogenic carbon would go in response to emission reduction efforts addressing global warming mitigation. Predictions of this near-term evolution would thus assist policy-relevant analysis and carbon management activities. Here we use a set of prediction systems based on Earth system models to establish predictive skills of the ocean and land carbon sinks and to infer predictability of atmospheric CO<sub>2</sub> growth rate. We show predictability horizons of up to 6 years for some models for the globally integrated ocean carbon sink, with even higher regional predictive skill. Variations of the land carbon sink are predictable up to 2 years and limit predictability of changes in atmospheric CO<sub>2</sub> growth rate at lead time of 2 years. Our study thereby demonstrates an emerging capacity of the initialized simulations for predicting the global carbon cycle and the planet's breath maintained by variations of atmospheric CO<sub>2</sub>.

### 1. Introduction

On interannual to decadal time-scales, atmospheric CO<sub>2</sub> growth rates exhibit pronounced anomalies driven by varying strengths of the land and ocean carbon sinks; these anomalies are linked to climate variability on decadal and interannual time scales (Bacastow, 1976; Friedlingstein et al., 2019; Keeling et al., 1976; Landschützer et al., 2019; Peters et al., 2017; Spring et al., 2020). Variability in ocean carbon uptake is associated

ILYINA ET AL. 1 of 12



with major carbon uptake regions such as the Southern Ocean and the North Atlantic (Hauck et al., 2020; Landschützer et al., 2019). Inter-annual variations of the land carbon sink are primarily driven by the terrestrial biosphere response to El Niño Southern Oscillation (ENSO) (Jones et al., 2001; Kim et al., 2016; Ropelewski & Halpert, 1987; Zeng et al., 2005). Year-to-year variations of the air-land carbon flux are about one order of magnitude higher than variations in the air-sea CO<sub>2</sub> fluxes (Doney et al., 2006). Hence, predicted El Niño variability has been used, in combination with an average CO<sub>2</sub> growth rate due to anthropogenic CO<sub>2</sub> emissions, to give an estimate, from a simple linear regression, of the atmospheric CO<sub>2</sub> growth at Mauna Loa for the subsequent year (Betts et al., 2016). Predicting changes in atmospheric CO<sub>2</sub> growth rate beyond this horizon remains a major challenge. Yet, robust information on whether atmospheric CO2 is going to rise slower or faster in a given period than the average rate based on expected emissions, will be essential for the evaluation of mitigation efforts in real-time in the presence of internal climate variability in support of policy-relevant analysis for the UNFCCC global stocktakes (UNFCCC, 2015) and for the developing carbon monitoring programs (Pinty et al., 2017). Furthermore, initialized ESM-based reconstructions and predictions can facilitate evaluation of the global carbon budgets (Friedlingstein et al., 2020; Matthews et al., 2020) and offer the causal explanatory power that is essential for understanding and explaining CO<sub>2</sub> growth as a verification tool in the context of carbon management.

Recent initialized predictions of near-term future climate have proven successful (Marotzke et al., 2016; Smith et al., 2007) with predictive power of carbon sinks also emerging. Li et al. (2019) established a predictive skill of the globally aggregated air-sea CO2 fluxes of up to 2 years assessed against an observational product. Longer predictability of 4-7 years in regions like the North Atlantic and the Southern Ocean is suggested (Li et al., 2016; Lovenduski, Yeager, et al., 2019; Fransner et al., 2020). ESM-based initialized prediction systems also demonstrate predictability of other marine biogeochemical properties such as net primary production, export production, and seawater pH (Brady et al., 2020; Fransner et al., 2020; Krumhardt et al., 2020; Park et al., 2019; Séférian et al., 2014; Yeager et al., 2018). On the land side, a potential prediction skill of 2 years was established for terrestrial net ecosystem production (Lovenduski, Bonan, et al., 2019), but only of 9 months for tropical land-atmosphere carbon flux (Zeng et al., 2008). Perfect-model frameworks based on idealized simulations suggest analogous predictability horizons for the carbon sinks (Séférian et al., 2018; Spring & Ilyina, 2020). However, previous studies were either limited to internally consistent model environments of perfect models (Frölicher et al., 2020; Séférian et al., 2018; Spring & Ilyina, 2020) or single initialized models (Fransner et al., 2020; Li et al., 2019, 2016; Lovenduski, Yeager, et al., 2019; Krumhardt et al., 2020; Yeager et al., 2018). Furthermore, they did not address predictability of variations in atmospheric CO<sub>2</sub> growth.

Here, we assess how well different ESM-based initialized prediction systems capture variations of the global land and ocean carbon sinks and their predictability. We make a step further and for the first time examine the resulting predictability of variations in the growth rate of atmospheric CO<sub>2</sub> that is driven by the response of carbon sinks to climate variability. As predictions of carbon sink evolution still remain a cutting-edge activity of only a few modeling groups, a common protocol is not yet available (Merryfield et al., 2020). Our multi-model framework comprises ESM-based prediction systems that contributed to the Decadal Climate Prediction Project (DCPP; Boer et al. (2016)) within the Coupled Model Intercomparison Project Phase 6 (CMIP6), as well as those which run with the CMIP5 forcing. This enables us to establish predictive skills in a larger number of models, whilst performance of CMIP5 and CMIP6 model versions with respect to different aspects of the carbon cycle has been addressed in recent studies (Arora et al., 2019; Kwiatkowski et al., 2020; Séférian et. al., 2020). Prediction systems follow somewhat different initialization techniques and data assimilation methods based on the "best effort" of the different modeling centers. This approach arises from the overall DCPP philosophy of not specifying single details of the implementation and design of the multi-model predictions and thereby encompass aspects of the inherent uncertainty of climate predictions (Boer et al., 2016).

## 2. Materials and Methods

We use a multi-model framework comprising eight ESM-based prediction systems, including CanESM5 (Swart et al., 2019), CESM-DPLE (Yeager et al., 2018), GFDL-ESM2 (Park et al., 2018), IPSL-CM6A-LR (Boucher et al., 2020), MIROC-ES2L (Watanabe et al., 2020), MPI-ESM-LR (Giorgetta et al., 2013),

ILYINA ET AL. 2 of 12



MPI-ESM1.2-HR (Mauritsen et al., 2019), and NorCPM1 (Counillon et al., 2016). Details of each prediction system are given in Supporting Information. Simulations with CanESM5, IPSL-CM6A-LR, MIROC-ES2L, MPI-ESM1.2-HR, and NorCPM1 contributed to CMIP6 DCPP following historical forcing until 2014 and climate change scenario SSP2-4.5. Simulations with CESM-DPLE, GFDL-ESM2, and MPI-ESM-LR were performed under CMIP5 historical forcing until the year 2005 and followed either RCP4.5 (GFDL-ESM2, MPI-ESM-LR) or RCP8.5 (CESM-DPLE) climate change scenario thereafter.

The ensemble size in single prediction systems ranges between at least 10 members for most of the models up to 40 for CESM-DPLE (Table S1), enabling us to demonstrate the added value of a larger ensemble. For NorCPM1, we merged the two decadal hindcast products with 10 members each, producing one ensemble of 20 members. In the MPI-ESM based systems, only the lower resolution MPI-ESM-LR included both the land and the ocean biogeochemistry components. MPI-ESM1.2-HR was configured with a higher resolution in the atmosphere and ocean, but did not integrate the land biogeochemistry component.

In all models the carbon cycle components are only indirectly initialized with the data assimilative physics. Hence, we assess observed variability in carbon sinks captured through initialization of prediction systems by the observed state of the physical climate. All simulations ran with prescribed evolution of atmospheric  $CO_2$  concentrations and land use change.

We present three types of simulations. Reconstruction simulations include observed signals of climate variability introduced by the assimilation of observed and reanalysis products over a hindcast period. Uninitialized simulations are based on continuous historical simulations following CMIP6 or CMIP5 forcing (not the observed signals), i.e. the model physics evolves independently and the resulting climate variability does not necessarily match the observed one. Initialized simulations are retrospective prediction simulations that start from a respective reconstruction simulations and develop internal climate variability that may be out of phase with observed climate variability. We compare the initialized simulations against the uninitialized ones to assess predictive skill that is established due to initialization. This predictive skill is characterized by the anomaly correlation coefficients (ACC; see supporting section 2 for details) between the model simulations and different reference data products. The anomalies are calculated by removing the climatological mean for the reconstruction and uninitialized simulations, and for the initialized simulations with additionally respect to the lead time. Note that we present the improved predictive skill due to initialization based on the comparison of ACC in the initialized predictions relative to that in the uninitialized simulations. We use a bootstrapping resample method to quantify the significance of the improved predictive skill (Li et al., 2019). The predictive skill is defined with the lead time of years, until when the ACC in the initialized simulations is significantly larger than that in the uninitialized consecutively. The spatial map of predictive skill and the corresponding significance is generated by the central evaluation system MurCSS, which is a commonly used evaluation tool in decadal predictions (Illing et al., 2014). The focus time period of this study is from 1982 to 2013, when the global carbon cycle experienced large internanual to decadal variations. The time series are all linearly detrended to emphasize the predictability in interannual to decadal variability. The global time series are integrated based on the original model grid. For the spatial pattern of ACC calculation, the variables are conservatively interpolated into 5°.

For land carbon uptake, direct observational estimates capturing the regional and global temporal variability are not available, hence we use the Global Carbon Budget 2019 (GCB; Friedlingstein et al., 2019) carbon sinks estimate as a benchmark. Undergoing annual updates, GCB offers a comprehensive and temporally consistent time-series of stand-alone land and ocean carbon cycle model simulations forced with observed climate data or climate reanalysis and additional observational products (atmospheric CO<sub>2</sub>, land cover change, etc.). We use a model mean from all available GCB models. GCB simulations are based on the stand-alone ocean and land models forced with a prescribed climate evolution from various reanalysis products, in contrast to the ESM-based prediction systems which dynamically compute the climate and use assimilated climate physics. Yet, to elaborate on the data independence of our predictability assessment, we estimate the predictive skill also with respect to the reconstruction simulations themselves to provide an evidence of the potential predictive skill. For ocean carbon uptake, we additionally use the Self-Organizing Map-Feed-Forward Network (SOM-FFN; Landschützer et al., 2015) observationally based product. In addition, the HadISST data (Rayner et al., 2003) is used to compare with model simulations of sea surface temperature and to calculate the ENSO index.

ILYINA ET AL. 3 of 12

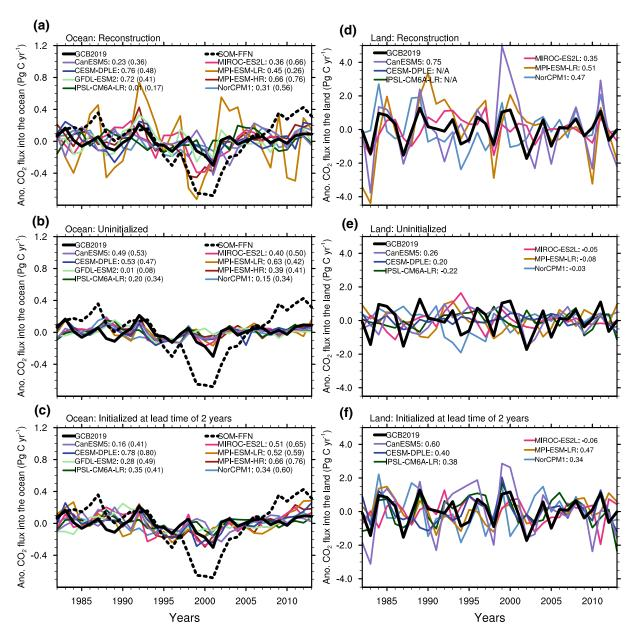


Figure 1. Time series of the global anomalous  $CO_2$  flux relative to the climatological mean in each modeling system into the ocean (left; a-c) and land (right; d-f) from reconstruction (top; a, d), uninitialized simulation, (middle; b, e) and initialized retrospective prediction (bottom; c, f) simulations at lead time of 2 years. The long-term linear trends are removed for all the time-series. Left panels include available observation-based estimates from SOM-FFN. Numbers on the legends show the correlations relative to GCB and correlations relative to SOM-FFN data based estimates of the  $CO_2$  flux into the ocean (shown in brackets). Outputs for air-land  $CO_2$  fluxes from the reconstruction simulation were not available from IPSL-CM6A-LR and CESM-DPLE. SOM-FFN, Self-Organizing Map-Feed-Forward Network.

# 3. Variations of Ocean and Land Carbon Sinks in Initialized Simulations

First we examine the ability of reconstructions and initialized predictions to simulate observed interannual variations in carbon sinks. Both reconstructions and initialized predictions at lead time of 2 years appropriately capture multi-year variations of the anomalous air-sea flux of CO<sub>2</sub> represented in the GCB and data-based SOM-FFN estimates (Figure 1 left). The uninitialized simulations mostly capture only ocean carbon sink increases in response to rising carbon emissions and thus follow a smoother temporal evolution. Indeed, Li and Ilyina (2018) demonstrate that a single uninitialized model realization insufficiently capture the response of the carbon cycle to internal variability. Furthermore, reconstructions suggest

ILYINA ET AL. 4 of 12



stronger multi-year variations in the ocean carbon sink and outperform the uninitialized simulations in GFDL-ESM2, MIROC-ES2L, MPI-ESM1.2-HR, and in NorCPM1 (only in comparison to SOM-FFN data). Lower correlations of reconstruction simulations as opposed to the uninitialized ones in CanESM5, IPSL-CM6A-LR, and MPI-ESM-LR can be related to two aspects of the design of our analysis. First, the assimilation techniques may not be optimally calibrated to represent ocean biogeochemistry in reconstruction (Li et al., 2019; Park et al., 2018). Second, GCB and SOM-FFN estimates chosen as the reference here are prone to their own uncertainties. GCB estimates are essentially an average of various stand-alone hindcast model simulations. The neural network approach of SOM-FFN is limited by spatial and temporal gaps in observations. While the different model outputs show a large spread in air-sea CO2 flux, they overall fall within the range of the SOCOM data products (Rödenbeck et al., 2015). The weakening ocean carbon sink captured in the SOM-FFN data product in the 1990s is revealed by the stronger negative trends in the reconstruction and initialized simulations versus the uninitialized ones, which are more pronounced in some predictions systems (in MPI-ESM-LR, MPI-ESM-HR, MIROC-ES2L, and partially in GFDL-ESM2). Other models (CanESM5, CESM-DPLE, NorCPM1, IPSL-CM6A-LR) capture a lower amplitude of the weakened ocean carbon sink, more consistent with the GCB estimate. Starting from the beginning of the 21st century, reconstruction simulations show an enhancement of the ocean carbon uptake with a stronger increase in the ocean carbon sink at the beginning of the 21st century as compared to the uninitialized ones (with an ensemble mean decadal trend from 2000 to 2009 of 0.06 Pg C year<sup>-2</sup> in the reconstruction simulations vs. that of 0.04 Pg C year<sup>-2</sup> in the uninitialized simulations). This decadal shift in evolution of the ocean carbon sink at the onset of the 21st century is attributable to climate modulated variability and is consistent with the SOM-FFN data estimate (Landschützer et al., 2015).

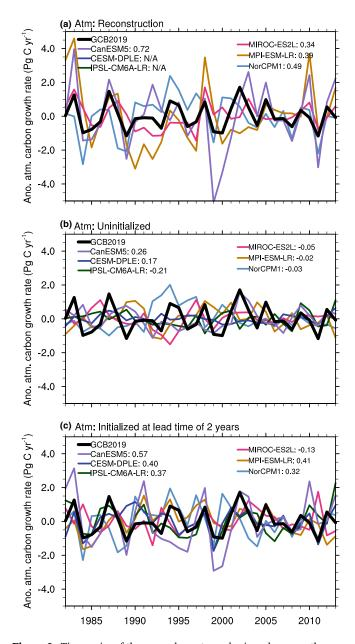
The fewer land carbon reconstruction simulations available to us all outperform the uninitialized simulations in capturing the major year-to-year variations as indicated by higher correlations with GCB (Figure 1 right). This correlation skill with the GCB estimates is maintained at lead year 2. Unsurprisingly, uninitialized simulations do not capture the timing of air-land CO<sub>2</sub> flux variations. Response to the warm and cold episodes of ENSO, the major driver of year-to-year variability of the air-land carbon fluxes, is clearly manifested in the GCB estimates and reconstructions (Figure S1). It is notable that air-land CO2 flux in CanESM5 has the highest correlation with GCB in reconstruction simulation, supported by the highest of all models correlation in the uninitialized simulation (Figure 1d). For NorCPM1 and MPI-ESM-LR assimilation data helps to establish correlation in reconstruction simulations. While there has been some progress in global models over the past decades (Bellenger et al., 2014), representing ENSO still remains a major challenge. Yet, a substantial improvement in the reconstruction simulations with respect to air-land CO2 flux, gives us confidence that initialized prediction systems capture the important processes that link the land carbon cycle to ENSO. The reconstruction simulations produce a distinct weakening of the land carbon uptake in response to major El Niño events, followed by a strong increase in the land carbon sink during La Niña events. These variations are not captured in the uninitialized simulations as they are not in phase with the observed climate variability.

# 4. Predictability of Carbon Sinks and Atmospheric CO<sub>2</sub> Growth Rate

We next examine effects of the global land ocean carbon sink variations on the inferred variability and predictability of atmospheric  $CO_2$  growth rate (Figure 2). Note that all prediction systems available to us are forced with prescribed evolution of atmospheric concentrations of  $CO_2$  (rather than with prescribed emissions of  $CO_2$ ) and so the atmospheric compartments of those models do not respond to land or ocean  $CO_2$  fluxes. Here, the detrended sum of the global land and ocean carbon fluxes serves as a diagnostic of variations in the temporal evolution of the atmospheric  $CO_2$  growth driven by climate modulated variability of carbon sinks. These variations of a few PgC in the reconstruction simulations generally follow the evolution inferred from the GCB estimate (Figure 2a).

We find predictability of variations in atmospheric  $CO_2$  growth at lead times of 2 years in most models, as indicated by higher correlations with GCB of the initialized simulations in comparison to the uninitialized ones (Figure 2b and 2c). Given the higher amplitude of interannual air-land  $CO_2$  flux variability, atmospheric carbon growth rate anomalies predominantly follow the land carbon sink evolution, and the ocean carbon sink acts to dampen the land modulated interannual variations of atmospheric  $CO_2$  (Doney et al., 2006; Lee

ILYINA ET AL. 5 of 12



**Figure 2.** Time series of the anomalous atmospheric carbon growth rate due to natural variations of the ocean and land carbon sinks, represented by the reverse sign of the detrended land and ocean carbon sinks from reconstruction (a), uninitialized simulation, (b) and initialized retrospective prediction (c) simulations at lead time of 2 years. Numbers on the legends show the correlations relative to GCB. Outputs for air-land  ${\rm CO_2}$  fluxes from the reconstruction simulation were not available from IPSL-CM6A-LR and CESM-DPLE, preventing the computation of the anomalous atmospheric carbon growth rates in these systems. GCB, Global Carbon Budget.

et al., 1998). Indeed, the improved correlation skill of air-land CO<sub>2</sub> fluxes with the GCB estimates is maintained at lead year 2 and outperforms the uninitialized simulations in all models except MIROC-ES2L (Figure 1f).

We further assess predictability horizons of the global ocean and land carbon sinks, as well as of the diagnosed changes in atmospheric CO<sub>2</sub> growth represented by the lead years with improved predictive skill due to initialization (Figure 3). Predictive skill of the ocean carbon sink significantly improves with initialization up to lead year 5 against the SOM-FFN data product in MPI-ESM1.2-HR and up to lead year 6 in CESM-DPLE and NorCPM1, respectively (Figure 3a). The predictive skill of CESM-DPLE is higher than reported in a previous study (Lovenduski, Yeager, et al., 2019) mainly because we focus on a different time period and use the SOM-FFN observationally based estimates rather than reconstruction here. A larger ensemble size of CESM-DPLE relative to the outputs from the other prediction systems maintains the predictive skill significance. Considering fewer ensemble members degrades its predictive skill significance (as indicated by the p-value dependence on ensemble size; Figure S2). A previous study (Li & Ilyina, 2018) suggests that a large ensemble size is needed to capture decadal variations in the ocean carbon sink. Therefore, an increased ensemble prediction size could enhance the predictive skill of global carbon fluxes in other prediction systems, as well as in a multi-model ensemble.

Predictive skill due to initialization up to lead year 2 for land carbon sink verified against GCB estimates is found in CanESM5, IPSL-CM6A-LR, MPI-ESM, and NorCPM1 (Figure 3b). This skill, supported by higher coherence between GCB estimates and initialized simulations at lead time of 2 years in most models (Figure 1f), goes well beyond a seasonal skill attainable in previous studies. A slightly lower and insignificant skill was found for CESM-DPLE because of the initialization of atmosphere and land from a random ensemble member of CESM-LE (see Materials and Methods and Lovenduski, Bonan, et al. (2019)).

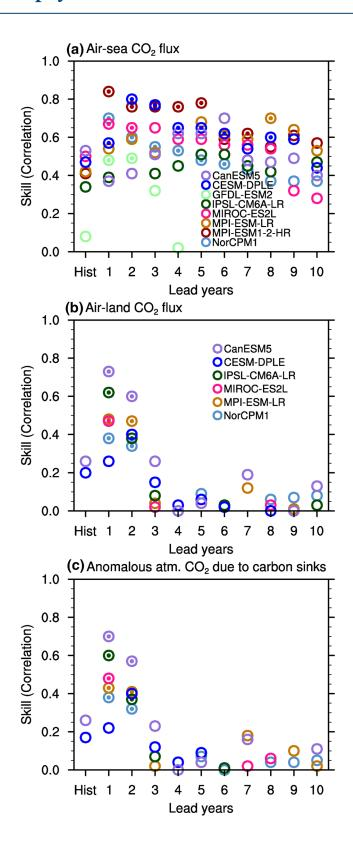
The atmospheric  $CO_2$  growth rate changes induced by land and ocean carbon sink variations show predictive skill to lead year 2 (Figure 3) in the same models which have significant 2 years predictive horizons for the land carbon sink (i.e. in CanESM5, IPSL-CM6A-LR, MPI-ESM, and NorCPM1). Given the longer predictive horizons of the ocean carbon sink (in the models which provided output from both the ocean and the land biogeochemistry components), our results indicate that predictability of the atmospheric  $CO_2$  growth in these models is limited by the land carbon sink predictability. Analogously, a previous study, based on a perfect model framework (Spring & Ilyina, 2020), demonstrates that the predictive skill of atmospheric  $CO_2$  concentration of 3 years is dampened by land.

# 5. Spatial Patterns of Predictability Horizons of CO<sub>2</sub> Fluxes

The prediction systems use different initialization techniques and data assimilation methods, but do they establish robust spatial predictability

horizons in the carbon cycle? To address this question we examine predictability horizons due to added value of initialization, represented by the lead years when correlations of the initialized simulations are larger than those in the uninitialized ones. Despite different pattern among models, we find rather consistent  $CO_2$ 

ILYINA ET AL. 6 of 12



ILYINA ET AL. 7 of 12

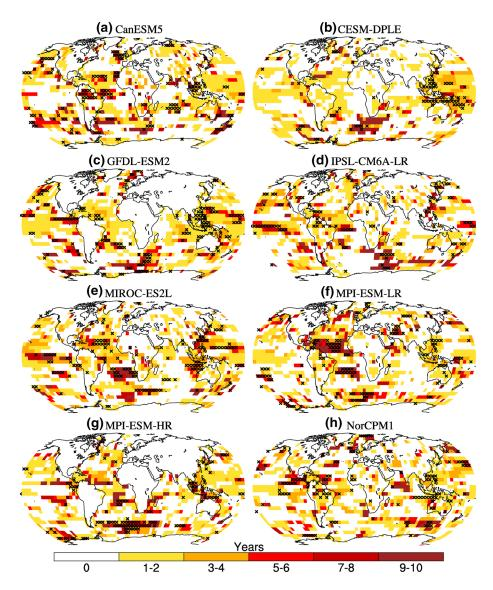


Figure 4. Predictability horizon of the detrended  $CO_2$  flux into the ocean and the land in individual models (a-h), represented by the lead years with improved predictive skill due to initialization, i.e., when correlations in the initialized simulations are larger than 0 and also larger than those in the uninitialized simulations. Skill is quantified with anomaly correlation coefficient for the period 1982–2013. Predictive skill of the air-sea  $CO_2$  flux gained due to initialization is assessed against SOM-FFN, whereas for the air-land  $CO_2$  flux it is assessed against GCB. Crosses show significance at 95% level for the first 2 years. Note that MIROC-ES2L hindcasts start earliest from year 1980, so from lead year 4 the time period is shorter than 1982–2013. GCB, Global Carbon Budget; SOM-FFN, Self-Organizing Map-Feed-Forward Network.

flux predictability horizons established due to initialization in the different prediction systems in the hotspots of ocean carbon uptake in the Southern Ocean, North Atlantic, and North Pacific (Figure 4).

In these ocean regions acting as carbon uptake hotspots, the improved skill is retained for up to 9–10 years, thereby going beyond the predictability horizons of the physical climate variables, e.g. SST (Li et al., 2016;

**Figure 3.** Predictive skill of the detrended CO<sub>2</sub> flux into the ocean (a), CO<sub>2</sub> flux into the land (b), and variations in the inferred atmospheric CO<sub>2</sub> growth (c). Predictive skill is quantified as anomaly correlation coefficients of the model simulations with the SOM-FFN observation-based product for the air-sea CO<sub>2</sub> fluxes (a), and with GCB2019 for the air-land CO<sub>2</sub> flux and anomalous atmospheric CO<sub>2</sub> due to carbon sinks. Significantly improved predictive skill at 95% level for initialized over uninitialized simulations are marked with filled dots, p-values given in Table S2. Hist represents the uninitialized simulations. Note that MIROC-ES2L hindcasts start earliest from year 1980, so from lead year 4 the time period is shorter than 1982–2013. GCB, Global Carbon Budget; SOM-FFN, Self-Organizing Map-Feed-Forward Network.

ILYINA ET AL. 8 of 12



Séférian et al., 2014). We find regional improvements in air-sea  $CO_2$  flux predictability due to initialization (as indicated by the difference between the initialized and uninitialized simulations at lead year two across models shown in Figures S3 and S4). These improved regions differ across the models and when assessing them versus the GCB estimates or the SOM-FFN (Figure S3) and the reconstructions (Figure S4), highlighting the importance of high-quality reference for skillful predictions of the ocean carbon sink. The emerging new observational products would provide future new opportunities for predictability studies focusing on the ocean and land biogeochemsitry (Capotondi et al., 2019; Wanninkhof et al., 2019). The air-sea  $CO_2$  flux dynamics is regulated by the temporal gradient of surface ocean  $pCO_2$ . Because of the relatively fast equilibration of  $CO_2$  between atmosphere and surface ocean in most areas,  $pCO_2$  tracks atmospheric  $CO_2$  evolution. This feature is fairly well captured in ocean biogeochemical models (Roy et al., 2011). Furthermore, our previous findings (Li et al., 2019) suggest that temperature variations largely control shorter-term (<3 years) predictability of the ocean carbon sink, while longer-term (>3 years) predictability is associated with nonthermal drivers. Coherency in the air-sea  $CO_2$  flux in the different prediction systems may be driven by the robust representation of SST variations in the initialized predictions considered here (Figure S5).

On the land side, statistically significant improvements due to initialization (in CanESM5, IPSL-CM6A-LR, MPI-EMS-LR, and NorCPM1) are suggested in regions of the tropics (e.g. Amazon, West Africa) and extra-tropics (e.g. Middle East, US Great Plains, Eastern Russia). These prediction systems represent land carbon fluxes improved due to initialization at lead time of 2 years. Less pronounced predictive skill of land carbon fluxes is found in CESM-DPLE due to the initialization of atmosphere and land from a random ensemble member; see Materials and Methods and Lovenduski, Bonan, et al. (2019)).

### 6. Conclusions

One major requirement related to the goal of the Paris Agreement of "limiting warming to well below 2°C, and pursuing efforts to 1.5°C," is to discern the pathways of anthropogenic carbon in the Earth system in order to verify the effectiveness of fossil fuel emissions reduction measures. A major scientific challenge in this context will be to predict the inter-annual and decadal variations of the natural carbon sinks and the related variations in the growth rate of atmospheric  $CO_2$ , as well as their susceptibility to ongoing climate change. Thus, predictability of variations of the global carbon cycle is a crucial emerging topic requiring fast advance as it relates to the global stocktaking requirements of the Paris Agreement.

Here we provide a first multi-model assessment of carbon cycle predictions with the ESM-based prediction systems initialized by the observed state of the physical climate, which is an important step toward skillful near-term predictions of the evolution of the land and ocean carbon sinks and the resulting variations in atmospheric  $CO_2$  growth in response to climate variability and changes in anthropogenic carbon emissions. We find improved predictive skill due to initialization in both ocean and land carbon sinks. Predictive skill due to initialization for the global air-sea  $CO_2$  flux is up to 6 years for some models. There is indication of even higher regional skill in single models and regions. Representation of air-land  $CO_2$  flux improved due to initialization in all models considered in this study. We demonstrate predictive horizons of up to 2 years in four out of the six models considered in this study. As year-to-year variations in atmospheric  $CO_2$  are largely determined by variations of the land carbon sink, the predictability horizon of 2 years found for the atmospheric  $CO_2$  growth rate is maintained by predictability of air-land  $CO_2$  flux.

Ongoing challenges in predictions of the global carbon cycle include a lack of observationally based products suitable to initialize the biogeochemical components of the ESMs and to verify prediction skill, the unavailability of standardized multi-model simulations that include prognostic carbon cycle components, and the insufficient prediction ensemble size that impairs significance assessment. Despite these challenges, our analysis provides clear indications that further advancement of the physical and biogeochemical components of prediction systems and larger ensembles could timely address some of these challenges as new prediction simulations and updated observational products become available. The capability of such prediction systems to represent and predict the impact of interannual variability on CO<sub>2</sub> growth rates represents a major improvement in terms of detection and attribution. Our analysis thus demonstrates an emerging capacity of the initialized simulations for skillful predictions of the carbon cycle and thereby of the planet's breath. Thus, such multi-model initialized predictions would offer a powerful tool in support

ILYINA ET AL. 9 of 12



of governmental and economical decisions related to carbon management, as well as to verification and efficiency assessments of near-term carbon emission reduction pathways.

## **Data Availability Statement**

Primary data and scripts used in the analysis that may be useful in reproducing the authors' work are archived by the Max Planck Institute for Meteorology and can be obtained via the institutional repository <a href="http://hdl.handle.net/21.11116/0000-0007-349E-D">http://hdl.handle.net/21.11116/0000-0007-349E-D</a>.

## Acknowledgments References

Funding: T. Ilyina, H. Li, W. A. Müller

were supported by the Federal Ministry

of Education and Research in Germany

(BMBF) through the research program

MiKlip (grant no. 01LP1517B). T. Ilyina,

P. Friedlingstein, H. Li, L. Bopp, R.

Séférian. were supported by the Euro-

pean Union's Horizon 2020 research

and innovation program under grant

were supported by the European Un-

tion program under grant agreement

no. 821003 (4C). R. Sospedra-Alfonso

was supported by the TRIATLAS pro-

ject under grant agreement no. 817578. N.S.L. was supported by the U.S.

1752724). F. Fransner was supported by

the Nansen Legacy Project (276730) and

Selskap. M.C. was supported by Nation-

al Science Foundation (OCE-1635465)

and grant-in-aid for Scientific Research

on Innovative Areas (15H05817), J.-Y.

Park was supported by NOAA's marine

ecosystem tipping points initiative and

the National Research Foundation of

Korea (NRF-2020R1A4A3079510).

M. Watanabe was supported by the

Advancing Climate Models (TOUGOU)

Grant Number JPMXD0717935457 and

JPMXD0717935715 from the Ministry

of Education, Culture, Sports, Science

and Technology (MEXT), Japan. The

Research (NCAR) is a major facility

sponsored by the US National Science

Foundation (NSF) under Cooperative

Agreement No. 1852977. Simulations

with MPI-ESM were performed at the

(DKRZ). The CESM-DPLE was gener-

ated using computational resources pro-

vided by the National Energy Research

Scientific Computing Center, which is

supported by the Office of Science of

the US Department of Energy under

contract no. DEAC02-05CH11231, as

well as by an Accelerated Scientific

Discovery grant for Cheyenne (https://

doi.org/10.5065/D6RX99HX) that was

Information Systems Laboratory.

awarded by NCAR's Computational and

German Climate Computing Center

National Center for Atmospheric

Integrated Research Program for

National Science Foundation (OCE-

Det Kongelige Norske Videnskabers

agreement no. 641816 (CRESCENDO).

T. Ilyina, P. Friedlingstein, H. Li L. Bopp

ion's Horizon 2020 research and innova-

- Arora, V. K., Katavouta, A., Williams, R. G., Jones, C. D., Brovkin, V., Friedlingstein, P., et al. (2019). Carbon-concentration and carbon-climate feedbacks in CMIP6 models, and their comparison to CMIP5 models. *Biogeosciences Discussions*, 2019, 1–124. https://doi.org/10.5194/bg-2019-473
- Bacastow, R. (1976). Modulation of atmospheric carbon dioxide by the southern oscillation. Nature, 261(5556), 116-118.
- Bellenger, H., Guilyardi, É., Leloup, J., Lengaigne, M., & Vialard, J. (2014). ENSO representation in climate models: From CMIP3 to CMIP5. Climate Dynamics, 42(7–8), 1999–2018.
- Betts, R. A., Jones, C. D., Knight, J. R., Keeling, R. F., & Kennedy, J. J. (2016). El Niño and a record CO<sub>2</sub> rise. *Nature Climate Change*, 6(9), 806–810.
- Boer, G. J., Smith, D. M., Cassou, C., Doblas-Reyes, F., Danabasoglu, G., Kirtman, B., et al. (2016). The decadal climate prediction project (DCPP) contribution to CMIP6. Geoscientific Model Development, 9(10), 3751–3777.
- Boucher, O., Servonnat, J., Albright, A. L., Aumont, O., Balkanski, Y., Bastrikov, V., et al. (2020). Presentation and evaluation of the IPSL-CM6A-LR climate model. *Journal of Advances in Modeling Earth Systems*, 12(7), e2019MS002010.
- Brady, R. X., Lovenduski, N. S., Yeager, S. G., Long, M. C., & Lindsay, K. (2020). Skillful multiyear predictions of ocean acidification in the California current system. *Nature Communications*, 11(1), 1–9.
- Capotondi, A., Jacox, M., Bowler, C., Kavanaugh, M., Lehodey, P., Barrie, D., et al. (2019). Observational needs supporting marine ecosystems modeling and forecasting: From the global ocean to regional and coastal systems. *Frontiers in Marine Science*, 6, 623. https://doi.org/10.3389/fmars.2019.00623
- Counillon, F., Keenlyside, N., Bethke, I., Wang, Y., Billeau, S., Shen, M. L., & Bentsen, M. (2016). Flow-dependent assimilation of sea surface temperature in isopycnal coordinates with the Norwegian climate prediction model. *Tellus A: Dynamic Meteorology and Ocean-ography*, 68(1), 32437. https://doi.org/10.3402/tellusa.v68.32437
- Doney, S. C., Lindsay, K., Fung, I., & John, J. (2006). Natural variability in a stable, 1000-year global coupled climate—carbon cycle simulation. *Journal of Climate*, 19(13), 3033–3054.
- Fransner, F., Counillon, F., Bethke, I., Tjiputra, J., Samuelsen, A., Nummelin, A., & Olsen, A. (2020). Ocean biogeochemical predictions-initialization and limits of predictability. *Frontiers in Marine Science*, 7, 386.
- Friedlingstein, P., Jones, M. W., O'Sullivan, M., Andrew, R. M., Hauck, J., Peters, G. P., et al. (2019). Global carbon budget 2019. Earth System Science Data, 11(4), 1783–1838. https://essd.copernicus.org/articles/11/1783/2019/
- Friedlingstein, P., O'Sullivan, M., Jones, M. W., Andrew, R. M., Hauck, J., Olsen, A., et al. (2020). Global carbon budget 2020. Earth System Science Data Discussions, 2020, 1–3. https://doi.org/10.5194/essd-2020-286
- Frölicher, T. L., Ramseyer, L., Raible, C. C., Rodgers, K. B., & Dunne, J. (2020). Potential predictability of marine ecosystem drivers. *Biogeosciences*, 17, 2061–2083.
- Giorgetta, M. A., Jungclaus, J., Reick, C. H., Legutke, S., Bader, J., Böttinger, M., et al. (2013). Climate and carbon cycle changes from 1850 to 2100 in MPI-ESM simulations for the coupled model intercomparison project phase 5. *Journal of Advances in Modeling Earth Systems*, 5(3), 572–597.
- Hauck, J., Zeising, M., Le Quere, C., Gruber, N., Bakker, D. C. E., Bopp, L., et al. (2020). Consistency and challenges in the ocean carbon sink estimate for the global carbon budget. *Frontiers in Marine Science*, 7, 852.
- Illing, S., Kadow, C., Oliver, K., & Cubasch, U. (2014). MurCSS: A tool for standardized evaluation of decadal hindcast systems. *Journal of Open Research Software*, 2(1), e24.
- Jones, C. D., Collins, M., Cox, P. M., & Spall, S. A. (2001). The carbon cycle response to ENSO: A coupled climate-carbon cycle model study. Journal of Climate. 14(21), 4113–4129.
- Keeling, C. D., Bacastow, R. B., Bainbridge, A. E., Jr, C. A. E., Guenther, P. R., Waterman, L. S., & Chin, J. F. S. (1976). Atmospheric carbon dioxide variations at Mauna Loa observatory, Hawaii. *Tellus*, 28(6), 538–551. https://doi.org/10.3402/tellusa.v28i6.11322
- Kim, J.-S., Kug, J.-S., Yoon, J.-H., & Jeong, S.-J. (2016). Increased atmospheric CO<sub>2</sub> growth rate during El Niño driven by reduced terrestrial productivity in the CMIP5 ESMs. *Journal of Climate*, 29(24), 8783–8805.
- Krumhardt, K. M., Lovenduski, N. S., Long, M. C., Luo, J. Y., Lindsay, K., Yeager, S., & Harrison, C. (2020). Potential predictability of net primary production in the ocean. *Global Biogeochemical Cycles*, 34, e2020GB006531.
- Kwiatkowski, L., Torres, O., Bopp, L., Aumont, O., Chamberlain, M., Christian, J. R., et al. (2020). Twenty-first century ocean warming, acidification, deoxygenation, and upper-ocean nutrient and primary production decline from CMIP6 model projections. *Biogeosciences*, 17(13), 3439–3470.
- Landschützer, P., Gruber, N., Haumann, F. A., Rödenbeck, C., Bakker, D. C., Van Heuven, S., et al. (2015). The reinvigoration of the Southern Ocean carbon sink. *Science*, 349(6253), 1221–1224.
- Landschützer, P., Ilyina, T., & Lovenduski, N. S. (2019). Detecting regional modes of variability in observation-based surface ocean pCO<sub>2</sub>. Geophysical Research Letters. 46(5), 2670–2679.
- Lee, K., Wanninkhof, R., Takahashi, T., Doney, S. C., & Feely, R. A. (1998). Low interannual variability in recent oceanic uptake of atmospheric carbon dioxide. *Nature*, 396(6707), 155–159.
- Li, H., & Ilyina, T. (2018). Current and future decadal trends in the oceanic carbon uptake are dominated by internal variability. *Geophysical Research Letters*, 45(2), 916–925.
- Li, H., Ilyina, T., Müller, W. A., & Landschützer, P. (2019). Predicting the variable ocean carbon sink. Science advances, 5(4), eaav6471.

ILYINA ET AL. 10 of 12



- Li, H., Ilyina, T., Müller, W. A., & Sienz, F. (2016). Decadal predictions of the north Atlantic CO<sub>2</sub> uptake. *Nature Communications*, 7(1), 1–7. Lovenduski, N. S., Bonan, G. B., Yeager, S. G., Lindsay, K., & Lombardozzi, D. L. (2019). High predictability of terrestrial carbon fluxes from an initialized decadal prediction system. *Environmental Research Letters*, 14(12), 124074.
- Lovenduski, N. S., Yeager, S. G., Lindsay, K., & Long, M. C. (2019). Predicting near-term variability in ocean carbon uptake. Earth System Dynamics, 10(1), 45–57.
- Marotzke, J., Müller, W. A., Vamborg, F. S., Becker, P., Cubasch, U., Feldmann, H., et al. (2016). MiKlip: A national research project on decadal climate prediction. *Bulletin of the American Meteorological Society*, 97(12), 2379–2394.
- Matthews, H. D., Tokarska, K. B., Nicholls, Z. R., Rogelj, J., Canadell, J. G., Friedlingstein, P., et al. (2020). Opportunities and challenges in using remaining carbon budgets to guide climate policy. *Nature Geoscience*, 13(12), 769–779.
- Mauritsen, T., Bader, J., Becker, T., Behrens, J., Bittner, M., Brokopf, R., et al. (2019). Developments in the MPI-M Earth system model version 1.2 (MPI-ESM1. 2) and its response to increasing CO<sub>2</sub>. Journal of Advances in Modeling Earth Systems, 11(4), 998–1038.
- Merryfield, W. J., Baehr, J., Batté, L., Becker, E. J., Butler, A. H., Coelho, C. A., et al. (2020). Current and emerging developments in subseasonal to decadal prediction. *Bulletin of the American Meteorological Society*, 101(6), E869–E896.
- Park, J.-Y., Stock, C. A., Dunne, J. P., Yang, X., & Rosati, A. (2019). Seasonal to multiannual marine ecosystem prediction with a global Earth system model. Science, 365(6450), 284–288.
- Park, J.-Y., Stock, C. A., Yang, X., Dunne, J. P., Rosati, A., John, J., & Zhang, S. (2018). Modeling global ocean biogeochemistry with physical data assimilation: A pragmatic solution to the equatorial instability. *Journal of Advances in Modeling Earth Systems*, 10(3), 891–906.
- Peters, G. P., Le Quéré, C., Andrew, R. M., Canadell, J. G., Friedlingstein, P., Ilyina, T., et al. (2017). Towards real-time verification of CO2 emissions. *Nature Climate Change*, 7(12), 848–850.
- Pinty, B., Janssens-Maenhout, G., Dowell, M., Zunker, H., Brunhes, T., Ciais, P., et al. (2017). An operational anthropogenic CO2 emissions monitoring and verification support capacity. Baseline requirements, model components and functional architecture (Tech. Rep.). TNO.
- Rayner, N., Parker, D. E., Horton, E., Folland, C. K., Alexander, L. V., Rowell, D., et al. (2003). Global analyses of sea surface temperature, sea ice, and night marine air temperature since the late nineteenth century. *Journal of Geophysical Research*, 108(D14), 4407.
- Rödenbeck, C., Bakker, D. C., Gruber, N., Iida, Y., Jacobson, A. R., Jones, S., et al. (2015). Data-based estimates of the ocean carbon sink variability—First results of the surface ocean pCO<sub>2</sub> mapping intercomparison (SOCOM). Biogeosciences, 12, 7251–7278.
- Ropelewski, C. F., & Halpert, M. S. (1987). Global and regional scale precipitation patterns associated with the El Niño/Southern Oscillation. *Monthly Weather Review*, 115(8), 1606–1626.
- Roy, T., Bopp, L., Gehlen, M., Schneider, B., Cadule, P., Frölicher, T. L., et al. (2011). Regional impacts of climate change and atmospheric CO<sub>2</sub> on future ocean carbon uptake: A multimodel linear feedback analysis. *Journal of Climate*, 24(9), 2300–2318.
- Séférian, R., Berthet, S., & Chevallier, M. (2018). Assessing the decadal predictability of land and ocean carbon uptake. *Geophysical Research Letters*, 45(5), 2455–2466.
- Séférian, R., Berthet, S., Yool, A., Palmiéri, J., Bopp, L., Tagliabue, A., et al. (2020). Tracking improvement in simulated marine biogeochemistry between CMIP5 and CMIP6. Current Climate Change Reports, 6(3), 95–119. https://doi.org/10.1007/s40641-020-00160-0
- Séférian, R., Bopp, L., Gehlen, M., Swingedouw, D., Mignot, J., Guilyardi, E., & Servonnat, J. (2014). Multiyear predictability of tropical marine productivity. *Proceedings of the National Academy of Sciences*, 111(32), 11646–11651.
- Smith, D. M., Cusack, S., Colman, A. W., Folland, C. K., Harris, G. R., & Murphy, J. M. (2007). Improved surface temperature prediction for the coming decade from a global climate model. *Science*, 317(5839), 796–799.
- Spring, A., & Ilyina, T. (2020). Predictability horizons in the global carbon cycle inferred from a perfect-model framework. *Geophysical Research Letters*, 47(9), e2019GL085311. https://doi.org/10.1029/2019GL085311
- Spring, A., Ilyina, T., & Marotzke, J. (2020). Inherent uncertainty disguises attribution of reduced atmospheric CO2 growth to CO2 emission reductions for up to a decade. *Environmental Research Letters*. 15, 9.
- Swart, N. C., Cole, J. N., Kharin, V. V., Lazare, M., Scinocca, J. F., Gillett, N. P., et al. (2019). The Canadian earth system model version 5 (CanESM5. 0.3). Geoscientific Model Development, 12(11), 4823–4873.
- UNFCCC, V. (2015). Adoption of the Paris agreement. I: Proposal by the president (draft decision). Geneva (Switzerland): United Nations Office.
- Wanninkhof, R., Pickers, P. A., Omar, A. M., Sutton, A., Murata, A., Olsen, A., et al. (2019). A surface ocean CO<sub>2</sub> reference network, soconet and associated marine boundary layer CO<sub>2</sub> measurements. Frontiers in Marine Science, 6, 400. https://doi.org/10.3389/fmars.2019.00400
- Watanabe, M., Tatebe, H., Koyama, H., Hajima, T., Watanabe, M., & Kawamiya, M. (2020). Importance of el niño reproducibility for reconstructing historical CO<sub>2</sub> flux variations in the equatorial Pacific. *Ocean Science*, 16(6), 1431–1442. https://doi.org/10.5194/os-16-1431-2020
- Yeager, S., Danabasoglu, G., Rosenbloom, N., Strand, W., Bates, S., Meehl, G., et al. (2018). Predicting near-term changes in the earth system: A large ensemble of initialized decadal prediction simulations using the community earth system model. *Bulletin of the American Meteorological Society*, 99(9), 1867–1886.
- Zeng, N., Mariotti, A., & Wetzel, P. (2005). Terrestrial mechanisms of interannual CO<sub>2</sub> variability. Global Biogeochemical Cycles, 19(1), GB1016.
- Zeng, N., Yoon, J.-H., Vintzileos, A., Collatz, G. J., Kalnay, E., Mariotti, A., et al. (2008). Dynamical prediction of terrestrial ecosystems and the global carbon cycle: A 25-year hindcast experiment. Global Biogeochemical Cycles, 22(4).GB4015. https://doi.org/10.1029/2008GB003183

## **References From the Supporting Information**

- Armstrong, R. L., Knowles, K. W., Brodzik, M. J., & Hardman, M. A. (1994). DMSP SSM/I-SSMIS Pathfinder daily EASE-grid brightness temperatures, version 2, Jan 1987–Dec 2016. National Snow and Ice Data Center, Boulder, CO. https://doi.org/10.5067/3EX2U1DV3434 Aumont, O., Éthé, C., Tagliabue, A., Bopp, L., & Gehlen, M. (2015). PISCES-v2: An ocean biogeochemical model for carbon and ecosystem studies. Geoscientific Model Development Discussions, 8(2), 2465–2513.
- Balmaseda, M. A., Mogensen, K., & Weaver, A. T. (2013). Evaluation of the ECMWF ocean reanalysis system ORAS4. Quarterly Journal of the Royal Meteorological Society, 139(674), 1132–1161.
- Bentsen, M., Bethke, I., Debernard, J. B., Iversen, T., Kirkevåg, A., Seland, Ø., et al. (2013). The Norwegian Earth System Model, NorESM1-M Part 1: Description and basic evaluation of the physical climate. *Geoscientific Model Development*, 6(3), 687–720. https://doi.org/10.5194/gmd-6-687-2013
- Bunzel, F., Notz, D., Baehr, J., Müller, W. A., & Fröhlich, K. (2016). Seasonal climate forecasts significantly affected by observational uncertainty of Arctic sea ice concentration. *Geophysical Research Letters*, 43(2), 852–859.

ILYINA ET AL. 11 of 12



- Cheruy, F., Ducharne, A., Hourdin, F., Musat, I., Vignon, E., Gastineau, G., et al. (2019). Improved near surface continental climate in IPSL-CM6A-LR by combined evolutions of atmospheric and land surface physics. *Journal of Advances in Modeling Earth Systems*, 12, e2019MS002005.
- Counillon, F., Bethke, I., Keenlyside, N., Bentsen, M., Bertino, L., & Zheng, F. (2014). Seasonal-to-decadal predictions with the ensemble Kalman filter and the Norwegian Earth System Model: A twin experiment. *Tellus A: Dynamic Meteorology and Oceanography*, 66(1), 21074. https://doi.org/10.3402/tellusa.v66.21074
- Dee, D. P., Uppala, S. M., Simmons, A., Berrisford, P., Poli, P., Kobayashi, S., et al. (2011). The era-interim reanalysis: Configuration and performance of the data assimilation system. *Quarterly Journal of the Royal Meteorological Society*, 137(656), 553–597.
- Dirkson, A., Merryfield, W. J., & Monahan, A. (2017). Impacts of sea ice thickness initialization on seasonal Arctic sea ice predictions. *Journal of Climate*, 30(3), 1001–1017.
- Estella-Perez, V., Mignot, J., Guilyardi, E., Swingedouw, D., & Reverdin, G. (2020). Advances in reconstructing the AMOC using sea surface observations of salinity. Climate Dynamics, 55, 1–18.
- Good, S. A., Martin, M. J., & Rayner, N. A. (2013). En4: Quality controlled ocean temperature and salinity profiles and monthly objective analyses with uncertainty estimates. *Journal of Geophysical Research: Oceans*, 118(12), 6704–6716. https://agupubs.onlinelibrary.wiley.com/doi/abs/10.1002/2013JC009067
- Hajima, T., Watanabe, M., Yamamoto, A., Tatebe, H., Noguchi, M. A., Abe, M., et al. (2020). Development of the MIROC-ES2L Earth system model and the evaluation of biogeochemical processes and feedbacks. *Geoscientific Model Development*, 13, 2197–2244. https://doi.org/10.5194/gmd-13-2197-2020
- Ilyina, T., Six, K. D., Segschneider, J., Maier-Reimer, E., Li, H., & Núñez-Riboni, I. (2013). Global ocean biogeochemistry model HAMOCC: Model architecture and performance as component of the MPI-Earth system model in different CMIP5 experimental realizations. *Journal of Advances in Modeling Earth Systems*, 5(2), 287–315.
- Ishii, M., & Kimoto, M. (2009). Reevaluation of historical ocean heat content variations with time-varying XBT and MBT depth bias corrections. *Journal of Oceanography*, 65, 287–299. https://doi.org/10.1007/s10872-009-0027-7
- Kay, J. E., Deser, C., Phillips, A., Mai, A., Hannay, C., Strand, G., et al. (2015). The community earth system model (CESM) large ensemble project: A community resource for studying climate change in the presence of internal climate variability. Bulletin of the American Meteorological Society, 96(8), 1333–1349.
- Kobayashi, S., Ota, Y., Harada, Y., Ebita, A., Moriya, M., Onoda, H., et al. (2015). The JRA-55 Reanalysis: General specifications and basic characteristics. Journal of the Meteorological Society of Japan, 93, 5–48. https://doi.org/10.2151/jmsj.2015-001
- Lindsay, K., Bonan, G. B., Doney, S. C., Hoffman, F. M., Lawrence, D. M., Long, M. C., et al. (2014). Preindustrial-control and twentieth-century carbon cycle experiments with the earth system model CESM1(BGC). *Journal of Climate*, 27(24), 8981–9005.
- Müller, W. A., Jungclaus, J. H., Mauritsen, T., Baehr, J., Bittner, M., Budich, R., et al. (2018). A higher-resolution version of the Max Planck institute earth system model (MPI-ESM1. 2-HR). *Journal of Advances in Modeling Earth Systems*, 10(7), 1383–1413.
- Pohlmann, H., Smith, D. M., Balmaseda, M. A., Keenlyside, N. S., Masina, S., Matei, D., et al. (2013). Predictability of the mid-latitude Atlantic meridional overturning circulation in a multi-model system. *Climate Dynamics*, 41(3–4), 775–785.
- Reverdin, G., Friedman, A. R., Chafik, L., Holliday, N. P., Szekely, T., Valdimarsson, H., & Yashayaev, I. (2019). North Atlantic extratropical and subpolar gyre variability during the last 120 years: A gridded dataset of surface temperature, salinity, and density. Part 1: Dataset validation and RMS variability. *Ocean Dynamics*, 69(3), 385–403.
- Reynolds, R. W., Rayner, N. A., Smith, T. M., Stokes, D. C., & Wang, W. (2002). An Improved in situ and satellite SST analysis for climate. Journal of Climate, 15(13), 1609–1625.
- Sospedra-Alfonso, R., & Boer, G. J. (2020). Assessing the impact of initialization on decadal prediction skill. *Geophysical Research Letters*, 47(4), e2019GL086361. https://doi.org/10.1029/2019GL086361
- Tatebe, H., Ishii, M., Mochizuki, T., Chikamoto, Y., Sakamoto, T. T., Komuro, Y., et al. (2012). The initialization of the MIROC climate models with hydrographic data assimilation for decadal prediction. *Journal of the Meteorological Society of Japan*, 90A, 275–294. https://doi.org/10.2151/jmsi.2012-A14
- Tatebe, H., Tanaka, Y., Komuro, Y., & Hasumi, H. (2018). Impact of deep ocean mixing on the climatic mean state in the Southern Ocean. Scientific Reports, 8, 14479. https://doi.org/10.1038/s41598-018-32768-6
- Tjiputra, J. F., Roelandt, C., Bentsen, M., Lawrence, D. M., Lorentzen, T., Schwinger, J., et al. (2013). Evaluation of the carbon cycle components in the Norwegian earth system model (NorESM). *Geoscientific Model Development*, 6(2), 301–325. https://doi.org/10.5194/gmd-6-301-2013
- Uppala, S. M., Kållberg, P., Simmons, A., Andrae, U., Bechtold, V. D. C., Fiorino, M., et al. (2005). The ERA-40 re-analysis. Quarterly Journal of the Royal Meteorological Society: A journal of the Atmospheric Sciences, Applied Meteorology and Physical Oceanography, 131(612), 2011.
- Wang, Y., Counillon, F., & Bertino, L. (2016). Alleviating the bias induced by the linear analysis update with an isopycnal ocean model. Quarterly Journal of the Royal Meteorological Society, 142(695), 1064–1074. https://doi.org/10.1002/qj.2709
- Wang, Y., Counillon, F., Bethke, I., Keenlyside, N., Bocquet, M., & lin Shen, M. (2017). Optimising assimilation of hydrographic profiles into isopycnal ocean models with ensemble data assimilation. *Ocean Modelling*, 114, 33–44. https://doi.org/10.1016/j.ocemod.2017.04.007

ILYINA ET AL. 12 of 12