

## Constrained Reversible System for Navier-Stokes Turbulence

Alice Jaccod, Sergio Chibbaro

## ▶ To cite this version:

Alice Jaccod, Sergio Chibbaro. Constrained Reversible System for Navier-Stokes Turbulence. Physical Review Letters, 2021, 127 (19), pp.194501. 10.1103/PhysRevLett.127.194501. hal-03448479

## HAL Id: hal-03448479 https://hal.sorbonne-universite.fr/hal-03448479v1

Submitted on 25 Nov 2021

**HAL** is a multi-disciplinary open access archive for the deposit and dissemination of scientific research documents, whether they are published or not. The documents may come from teaching and research institutions in France or abroad, or from public or private research centers. L'archive ouverte pluridisciplinaire **HAL**, est destinée au dépôt et à la diffusion de documents scientifiques de niveau recherche, publiés ou non, émanant des établissements d'enseignement et de recherche français ou étrangers, des laboratoires publics ou privés.

## Constrained Reversible system for Navier-Stokes Turbulence

Alice Jaccod

Sorbonne Université, CNRS, UMR 7190, Institut Jean Le Rond d'Alembert, F-75005 Paris, France

Sergio Chibbaro

Sorbonne Université, CNRS, UMR 7190, Institut Jean Le Rond d'Alembert, F-75005 Paris, France

Following a Gallavotti's conjecture, stationary states of Navier-Stokes fluids are proposed to be described equivalently by alternative equations besides the NS equation itself. We discuss a model system symmetric under time-reversal based on the Navier-Stokes equations constrained to keep the Enstrophy constant. It is demonstrated through high-resolved numerical experiments that the reversible model evolves to a stationary state which reproduces quite accurately all statistical observables relevant for the physics of turbulence extracted by direct numerical simulations at different Reynolds numbers. The possibility of using reversible models to mimic turbulence dynamics is of practical importance for coarse-grained version of Navier-Stokes equations, as used in Large-eddy simulations. Furthermore, the reversible model appears mathematically simpler, since enstrophy is bounded to be constant for every Reynolds. Finally, the theoretically interest in the context of statistical mechanics is briefly discussed.

Non-equilibrium macroscopic systems are generally described in the framework of irreversible Hydrodynamics [18, 45, 55, 57, 67]. In some cases, the Hydrodynamic level is obtained from the microscopic molecular through coarse-graining [16, 50], and the laws that emerge through the coarse-graining break the fundamental time-reversal symmetry inherent to the microscopic laws[7, 18, 20, 59, 83] The foremost physical example of irreversible process is given by an incompressible fluid which is described by the Navier-Stokes equations [32, 58, 69]. In this framework, the molecular effects are represented by the viscosity  $\nu$  that is also responsible for the dissipation of energy, and may lead to a stationary state when energy is injected. In the limit of vanishing viscosity, the fluid becomes turbulent [32, 65], and displays the outstanding feature of "anomaly dissipation", which means that the mean rate of kinetic energy dissipation  $\langle \epsilon \rangle$  remains finite and independent of  $\nu$ . Thus, the trace of irreversibility is kept through this singular limit[31, 84]. The rigorous explanation of such feature remains an open issue, and is at the basis of the mathematical problem of the existence and smoothness of the Navier-Stokes solution in three dimensions [8, 23, 36]. Furthermore, non-trivial features of irreversibility have been found in Lagrangian statistics [88], and such extreme events have been unveiled that they have been related to possible singularities in Navier-Stokes equations [28, 78]. A problem of such an approach is the asymptotic nature of turbulence, which makes difficult to disentangle in actual experiments Reynolds-number effects from genuine features [48, 49]. An alternative approach was proposed by Gallavotti through the conjecture that the same system can be described by different vet equivalent models, notably for fluids [35]. In particular, phenomenological irreversible macroscopic systems could be described by suitable reversible dissipative models, at least in some respect. This idea was rooted in several developments in statistical physics, and notably in the use of thermostats in Molecular Dynamics simulations [30, 46].

The possibility to use a time-reversible model to obtain turbulent features was pioneered in [80], and then conjectured in a more formal way by Gallavotti [37, 38]. This conjecture has been called of equivalence of dynamical ensemble, to clearly point the analogy with ensembles in equilibrium statistical mechanics [40]. In this framework, in the thermodynamic limit,  $N \to \infty$  with  $\rho = N/V = const$ , any local observable (i.e. related to a finite region of the phase space) is equal in all canonical ensembles. Following this picture, it has been proposed to replace the constant viscosity with a fluctuating one that would make possible to have a new global invariant for the system. The thermodynamic limit is obtained in the case  $1/\nu \to \infty$ . Since in this fully turbulent limit, the system is highly chaotic and exhibits a random behaviour, it is plausible to conjecture that it may be described by an invariant distribution, as already postulated by Kolmogorov [51–53].

The conjecture has been directly tested in small 2D systems[38, 42, 72], for the Lorenz model [41], in shell models[10, 11]. Recently, a model obtained by imposing the constraint that turbulent kinetic energy is conserved has been analysed in 3D turbulence with a small number of modes[81]. Parallel tentatives have been made to test the consequences, namely the fluctuation relations in different systems[4, 22, 79, 89]. Yet, a clear demonstration of the validity of the Gallavotti's conjecture still lacks.

The purpose of the present work is precisely to show to which extent the Gallavotti conjecture is accurate, using high-resolution numerical experiments at different Reynolds numbers. Different equivalent models may in principle be proposed [38], yet considering the physics of Turbulence the reversible model should be related to the dissipation anomaly, where the average rate of dissipation is defined as  $\langle \epsilon \rangle \equiv \langle \nu | \Delta u |^2 \rangle = 2\nu\Omega$ , where  $\Omega = \langle \omega^2 \rangle$  is the enstrophy, expressed in terms of the vorticity  $\omega = \nabla \times \mathbf{u}$  [32]. In analogy with statistical mechanics [47], we consider the irreversible distribution as the canonical ensemble with  $\nu$  corresponding to  $\beta = (k_B T)^{-1}$ , and therefore we build the analogous to the microcanonical ensemble taking the enstrophy  $\Omega$  as fixed, and letting  $\nu$  fluctuating.

Giving evidence of the equivalence of reversible and irreversible NS equations, this work makes a first link between turbulent fluids and the general framework for nonequilibrium problems in statistical mechanics [29, 39, 62], formally based on the chaotic hypothesis [34, 40, 60, 74]. The main difficulty is that the general theory applies only to time-reversible dynamical systems, whereas NS is not. However our results show that many non-equilibrium systems, and most notably turbulent fluids could be considered in practice as reversible as far as statistical observables are considered, and therefore Gallavotti-Cohen theory could be applied to the correct observables. Moreover, multi-scale approach is crucial to tackle complex systems with decimated models [9], like in climate and meteorological sciences. In this case, only large-scales can be simulated and small-scales are modelled often in an irreversible dissipative way [61, 76]. The present study aims to give some insights on new possible way to propose reversible models, since it is known that such models may better describe the cascade process [63]. Finally, the conjecture is related to the issue of a rigorous proof of existence of unique solutions of the Navier-Stokes equations [24, 36, 85]. Indeed, the reversible model proposed should admit a smooth solution, since the vorticity remains bounded for any value of the viscosity. While the original mathematical problem would remain open, the conjecture should provide an answer at least from the statistical point of view, since the same statistical results can be obtained with a well-posed set of equations.

We consider here an incompressible fluid, with constant density  $\rho = 1$ , subjected to viscosity and an external forcing term. The motion is described by the NS equation:

$$\partial_t \boldsymbol{u} + (\boldsymbol{u} \cdot \nabla) \boldsymbol{u} = -\nabla p + \nu \nabla^2 \boldsymbol{u} + \boldsymbol{f} \qquad \nabla \cdot \boldsymbol{u} = 0 \quad (1)$$

where  $\nu$  is the cinematic viscosity, p the pression and  $\boldsymbol{f}$  a forcing term which acts at large scales. Clearly, the dissipative term breaks up the symmetry for temporal inversion, i.e the equation is not invariant under the transformation:  $\mathcal{T}: t \to -t; \boldsymbol{u} \to -\boldsymbol{u}$ . The corresponding reversible model is obtained replacing the viscosity coefficient  $\nu$  with a time-dependent term which makes the equation invariant under the symmetry  $\mathcal{T}$ . Imposing the conservation of enstrophy  $\Omega \equiv \int_{\mathcal{V}} |\nabla \times \boldsymbol{u}|^2 d\boldsymbol{x}$ , the equation (1) becomes the reversible Navier-Stokes (RNS)  $\partial_t \boldsymbol{u} + (\boldsymbol{u} \cdot \nabla) \boldsymbol{u} = -\nabla p + \alpha [\boldsymbol{u}] \nabla^2 \boldsymbol{u} + \boldsymbol{f}$  with the fluctuating

viscosity defined as

$$\alpha[\boldsymbol{u}] = \frac{\int_{\mathcal{V}} [\boldsymbol{g} \cdot \boldsymbol{\omega} + \boldsymbol{\omega} \cdot (\boldsymbol{\omega} \cdot \nabla) \boldsymbol{u}] \, d\boldsymbol{x}}{\int_{\mathcal{V}} (\nabla \times \boldsymbol{\omega})^2 \, d\boldsymbol{x}} \tag{2}$$

where the integrals are defined over the whole volume of the fluid  $\mathcal{V}$ ; the vorticity  $\omega = \nabla \times \boldsymbol{u}$ , and  $\boldsymbol{g} = \nabla \times \boldsymbol{f}$  are used.

While the stationary states of NS define a nonequilibrium ensemble  $\mathcal{E}_{\nu}$ , RNS equation will generate stationary states that form a collection of new reversible viscosity ensemble  $\mathcal{E}_{\Omega}$ . Denoting  $\langle \rangle_{\nu}, \langle \rangle_{\Omega}$  the averages over the two corresponding distributions, the content of the Gallavotti's Conjecture of equivalence is the following: for small enough  $\nu$ , it can be expected that the system is highly chaotic and  $\alpha(\boldsymbol{x})$  fluctuates wildly leading to a multi-scale or homogenisation phenomenon[16, 77], that is a large class of observables have the same statistics in the two ensembles, provided that  $\langle \alpha \rangle_{\Omega} = \nu$  or equivalently  $\langle \Omega \rangle_{\nu} = \Omega$ . Some details more about the theory are given in the Supplemental Material[90].

We perform numerical simulations of the 3D NS and the 3D RNS Eqs. by using the code Basilisk[66]. The velocity field **u** is solved inside a cubic domain of side  $2\pi$ , and is prescribed to be triply-periodic. The NS runs are initiated from the Taylor-Green velocity field[15]; then RNS runs are initiated from the final velocity field of the corresponding NS run. In both cases, we inject energy in the system by using the Taylor-Green forcing [14]. The results are independent from the choice of the initial and forcing conditions, provided forcing is at large scales, and it has been verified that numerical dissipation is negligible. Furthermore, we have verified that the RNS generates the same dynamics even if initialised with the Taylor-Green velocity and not a steady NS field. As usual in isotropic turbulence, we characterise the flow by using the dimensionless Reynolds number based on the Taylor length [32]  $R_{\lambda} = u_{rms}\lambda/\nu$ ; in the reversible model  $R_{\lambda} = u_{rms} \lambda / \langle \alpha \rangle$ , where  $\langle \alpha \rangle$  is the mean value of the fluctuating viscosity. We have performed three NS simulations at  $R_{\lambda} = 30, 100, 300$ , using the same initial conditions for the velocity field but varying the viscosity coefficient. All simulations are carried out so that the smallest scale  $\eta$  is very well resolved ( $\Delta x/\eta \lesssim 1$  in all cases), and the corresponding number of points used are N = 256, 512, 1024. More numerical details are given in the Supplementary Material[90].

In figure 1 the phenomenology of both models is illustrated by displaying the dynamics of the dissipation-rate and of the Enstrophy at different Reynolds numbers. It is seen from Fig. 1a that the reversible model at high Reynolds numbers shows wild fluctuations in  $\varepsilon = 2\alpha\Omega$ because of the behaviour of the fluctuating viscosity  $\alpha$ . At more moderate Reynolds the behaviour is practically indistinguishable between NS and RNS. It is worth noting some sporadic negative events in dissipation at high

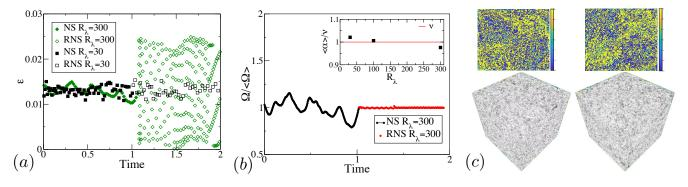


FIG. 1: Time-dynamics of some observables in the irreversible NS and then switched in the Reversible model. (a) Comparison between the time evolution of dissipation rate  $\epsilon$  in the irreversible NS and the reversible RNS model for different Reynolds numbers. Time is normalised with the large-scale (integral) characteristic time-scale. The case at  $R_{\lambda} = 100$  is very similar to the  $R_{\lambda} = 30$  one and is not shown for the sake of clarity. (b) Time-dynamics of Enstrophy  $\Omega$  normalized by its average value at the highest  $R_{\lambda}$ . In the reversible model the enstrophy is kept constant. In the inset,  $\langle \alpha \rangle$  normalised by the constant viscosity value is show at different Reynolds numbers. (c) Visualisation of the vorticity field for the NS (left panel) and RNS right panel. The 3D are obtained with the  $\lambda_2$ criterion. The snapshots are the vorticity field at a given time at the centre of the cube.

Reynolds, meaning that there is sometime injection of energy by viscosity. The first prediction of the conjecture is the reciprocity property which states that if enstrophy is taken fixed  $\Omega_{RNS} = \langle \Omega \rangle_{NS}$ , then  $\nu = \langle \alpha \rangle$ . This is a prerequisite for the conjecture of equivalence. In Fig. 1b it is shown that this is true within the numerical errors (about 1%) at all Reynolds. From a more qualitative point of view, Fig 1c shows that also the geometrical features of the turbulent flow are practically indistinguishable in the reversible and irreversible dynamics. The stringent test of the conjecture is about the equivalence of statistical properties of local observables (where locality is intended in momentum space). Since dissipation takes place at small scales, the observables are local if they reside at large scale only. We compare in Fig. 2a the second and fourth statistical moment of the the velocity field. We have computed them both from the whole field, that is containing all the wave-modes, and from the large scales only. While the instantaneous value wildly oscillate, the mean values converge rapidly to the irreversible value. Key for the dynamic of turbulence are the two-point statistical observables [32, 54, 65]. We show both velocity time-correlation and one-dimensional Energy spectrum in Fig. 2b. An excellent agreement between irreversible and reversible models is found at all scales. The analysis of the one-point PDF is consistent with these results (see Supplemental[90]).

Even more important is the scale-by-scale flux of energy, which describes the cascade of energy [1]. We compute the scale-by-scale flux from the coarse-graining of the Navier-Stokes equation (1) as [31, 43]

$$\Pi_{\ell}(\mathbf{x}) \equiv -\left(\frac{\partial \overline{u}_i}{\partial x_j}\right) \tau_{ij} , \text{ with } (\tau_{\ell})_{i,j} = \overline{(u_i u_j)}_{\ell} - (\overline{u}_{\ell})_i (\overline{u}_{\ell})_j ,$$
(3)

where the dynamic velocity field  $\mathbf{u}$  is spatially (low-pass) filtered over a scale  $\ell$  to obtained a filtered value:  $\widetilde{\mathbf{u}}_{\ell}(\mathbf{x}) =$  $\int d^3r G_\ell(\mathbf{r}) \mathbf{u}(\mathbf{x} + \mathbf{r})$  where  $G_\ell$  is a smooth filtering function, spatially localized and such that  $G_{\ell}(\vec{r}) = \ell^{-3} G(\vec{r}/\ell)$ and G satisfies  $\int d\vec{r} G(\vec{r}) = 1$ , and  $\int d\vec{r} |\vec{r}|^2 G(\vec{r}) = \mathcal{O}(1)$ . The results of the flux for the different numerical experiments are displayed in Fig 3a up to scale  $\ell = 2\pi/256$ . The global behaviour is the same as obtained in analogous pseudo-spectral simulations [2, 19], but what is important is that the fluxes of the reversible and irreversible model are the same at all scales, and at all  $R_{\lambda}$ . A small discrepancy is present at  $R_{\lambda} = 300$  in the inertial range, which is probably due to different statistical convergence. These results show unambiguously that the mechanics of turbulence is the same with both irreversible and reversible model. To complete the analysis, we have considered the higher-order structure functions  $S_p(r) = \langle |\mathbf{u}(\mathbf{x} + \mathbf{r}) - \mathbf{u}(\mathbf{x})|^p \rangle$  and their scaling exponents  $S_p(r) \sim r^{\zeta_p}$ , which are the relevant observables for intermittency [3, 12, 32, 68]. Although these kinds of observables are not included in the conjecture, the agreement displayed in Fig. 3b is striking. Interestingly, our DNS results are in remarkable agreement with those obtained with shell models [27].

Finally, we analyse the statistics of the time-fluctuating viscosity  $\alpha$ , shown in Fig. 4. With respect to the equivalence conjecture, the sole crucial feature is that  $\langle \alpha \rangle = \nu$ , as shown in Fig. 1. The statistics of  $\alpha$  are interesting per se in connection with the symmetry of fluctuations given by the Fluctuation relations for time-reversible dynamical systems[37, 62]. Indeed,  $\alpha$  is related to the entropy production in the time-reversible model [38]. We plot the PDF of  $\alpha$  computed using formula (2) during the reversible dynamics as well as that computed in the

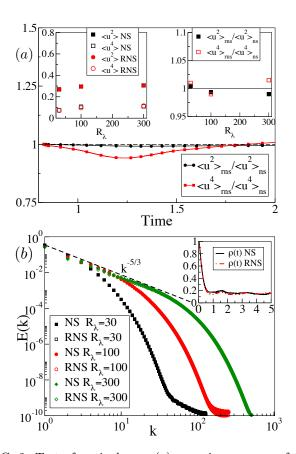


FIG. 2: Test of equivalence: (a): running average of the ratio between the second statistical moment and fourth moment of the reversible model with respect to the irreversible one at  $R_{\lambda} = 300$ . In the left inset, comparison of the same moments for NS (closed symbols) and RNS (open symbols) as a function of the Reynolds number. Right inset: Same moments of a velocity field component pertaining to the large scales, only the k = 3 mode of the Fourier transform of the field is taken. (b) Time-average of the energy spectrum  $E(k,t) \equiv 1/2 \sum_{\underline{k}} |\mathbf{u}(\underline{k},t)|^2$ , at different Reynolds number for the irreversible and reversible models. In the inset the normalised auto-correlation in time of the velocity for both NS and RNS

 $\rho(t) = \langle u(t_0)u(t_0+t)\rangle/\sigma_u, \text{ at } R_\lambda = 300.$ 

irreversible one at different Reynolds numbers. In the reversible dynamics,  $\alpha$  fluctuates around the "canonical" value  $\nu$ , and the variance increases with the Reynolds number. At low and moderate Reynolds numbers no negative event is recorded. Instead some are found at  $R_{\lambda} = 300$ , when distribution turns out to be much more flatter. As discussed in recent works [10, 81], the limit  $R_{\lambda} \rightarrow \infty$  and  $N \rightarrow \infty$  is singular and the different behaviour of the PDF reflects that. Furthermore, our results show that in the cascade regime analysed here, it is difficult to observe extreme events on a *reasonable* observation-time, notably at small  $R_{\lambda}$ . As expected for

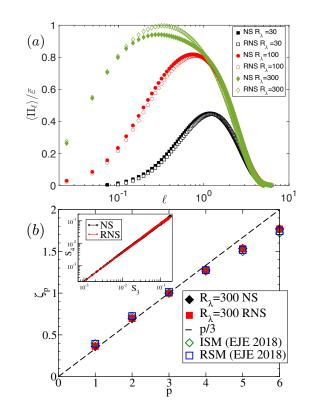


FIG. 3: (a) Scale-by-scale flux of energy normalised by the mean dissipation-rate. (b) Scaling exponents extracted through ESS procedure [6] of the structure functions up to order 6 (Details in the
Supplemental[90]). Data obtained for shell models from [27] are also shown. ISM corresponds to NS, and RSM to RSN. Inset: example of comparison for the 4-th order.

the 3D case [35], the statistics of  $\alpha$  of the reversible and irreversible dynamics are qualitatively different. The entropy production should be the same in both dynamical ensembles, but in fact  $\alpha$  is related to entropy only in the reversible model, whereas it bears no connection with it in the irreversible one. Our results confirm this picture with  $\alpha$  fluctuating little in the irreversible model and not around  $\nu$ , as found for the reversible model.

*Conclusions* We have shown through high-resolved numerical simulations that the Gallavotti's conjecture of dynamical ensemble equivalence is correct. We observe that no matter the Reynolds number, provided sufficient resolution is kept, not only the basic requirements of the conjecture are fulfilled, but all the relevant statistical observables are found indistinguishable in the irreversible and reversible dynamical system. Furthermore, the scale-by-scale analysis of the kinetic energy flux shows negligible difference between the two models up to the dissipation range, far beyond the original formal conjecture proposition. Wild fluctuations of the reversible viscosity are encountered and at high-Re numbers, even neg-

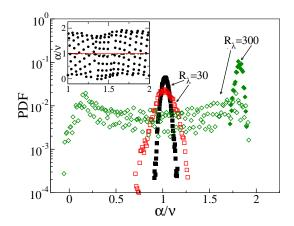


FIG. 4: Probability density function of  $\alpha$ . As in the previous figures, filled symbols are for NS and void symbols for RNS. The insets on the left show the

corresponding typical time evolutions of  $\alpha$  at  $R_{\lambda} = 300$ .

ative values are recorded, which point out to local antidissipative phenomena. However, these negative events remain extremely rare. Our results confirm preliminary results obtained in simplified dynamical models of turbulence [10].

Our results give empirical evidence that the chaotic hy*pothesis* from which the conjecture is originally derived can be considered *morally* applicable to turbulent fluids. That means in turn that non-equilibrium statistical mechanics [73–75], and notably fluctuation relations should apply in some sense also to turbulent fluids. Furthermore, it is shown that turbulence is unaffected by the precise mechanism of dissipation. This corroborates the idea that scales larger than the forcing are governed by Euler, as recently proposed [25, 26, 64]. On the other hand, it paves the way to the use of whatever phenomenological model in coarse-grained approaches, provided the correct amount of average rate of dissipation is enforced. Some issues remain to be answered, while the reversible system appears mathematically simpler because of the constraint on the enstrophy, the presence of negative events in viscosity makes it not well-posed, shifting but not solving the question of global existence of the solution. Rigorous analysis lacks. The possibility to compute non-equilibrium entropy and its behaviour is appealing but the needed statistics to make predictions seems overwhelming in 3D. More notably, to exploit the new framework to get new insights on turbulence problem remains an unexplored route.

The authors thank the several deep discussions with Giovanni Gallavotti at the early stage of the work. This work was granted access to the HPC resources of [TGCC/CINES/IDRIS] under the allocation 2019-[A0062B10759] and 2020- [A0082B10759] attributed by GENCI (Grand Equipement National de Calcul Intensif).

- A. Alexakis and L. Biferale. Cascades and transitions in turbulent flows. *Physics Reports*, 767:1–101, 2018.
- [2] A. Alexakis and S. Chibbaro. On the local energy flux of turbulent flows. *Phys. Rev. Fluids*, 5:094604, 2020.
- [3] A. Arneodo, R. Benzi, J. Berg, L. Biferale, E. Bodenschatz, A. Busse, E. Calzavarini, B. Castaing, M. Cencini, L. Chevillard, et al. Universal intermittent properties of particle trajectories in highly turbulent flows. *Physical review letters*, 100(25):254504, 2008.
- [4] M. Bandi, S. G. Chumakov, and C. Connaughton. Probability distribution of power fluctuations in turbulence. *Physical Review E*, 79(1):016309, 2009.
- [5] R. Benzi, L. Biferale, R. Fisher, D. Lamb, and F. Toschi. Inertial range eulerian and lagrangian statistics from numerical simulations of isotropic turbulence. *Journal of Fluid Mechanics*, 653:221–244, 2010.
- [6] R. Benzi, S. Ciliberto, R. Tripiccione, C. Baudet, F. Massaioli, and S. Succi. Extended self-similarity in turbulent flows. *Physical review E*, 48(1):R29, 1993.
- [7] L. Bertini, A. De Sole, D. Gabrielli, G. Jona-Lasinio, and C. Landim. Macroscopic fluctuation theory. *Reviews of Modern Physics*, 87(2):593, 2015.
- [8] A. Bertozzi and A. Majda. Vorticity and the Mathematical Theory of Incompressible Fluid Flow. Cambridge Press Cambridge, 2002.
- [9] L. Biferale, F. Bonaccorso, M. Buzzicotti, and K. P. Iyer. Self-similar subgrid-scale models for inertial range turbulence and accurate measurements of intermittency. *Physical review letters*, 123(1):014503, 2019.
- [10] L. Biferale, M. Cencini, M. De Pietro, G. Gallavotti, and V. Lucarini. Equivalence of nonequilibrium ensembles in turbulence models. *Physical Review E*, 98(1):012202, 2018.
- [11] L. Biferale, D. Pierotti, and A. Vulpiani. Time-reversible dynamical systems for turbulence. *Journal of Physics A: Mathematical and General*, 31(1):21, 1998.
- [12] L. Biferale and I. Procaccia. Anisotropy in turbulent flows and in turbulent transport. *Physics Reports*, 414(2-3):43-164, 2005.
- [13] R. Bowen and D. Ruelle. The ergodic theory of axiom a flows. *Inventiones Mathematicae*, 29:181–205, 1975.
- [14] M. E. Brachet, D. Meiron, S. Orszag, B. Nickel, R. Morf, and U. Frisch. The taylor-green vortex and fully developed turbulence. *Journal of Statistical Physics*, 34(5-6):1049–1063, 1984.
- [15] M. E. Brachet, D. I. Meiron, S. A. Orszag, B. Nickel, R. H. Morf, and U. Frisch. Small-scale structure of the taylor–green vortex. *Journal of Fluid Mechanics*, 130:411–452, 1983.
- [16] P. Castiglione, M. Falcioni, A. Lesne, and A. Vulpiani. *Chaos and Coarse Graining in Statistical Mechanics*. Cambridge University Press, Cambridge, UK, 2008.
- [17] A. Castillo-Castellanos, A. Sergent, B. Podvin, and M. Rossi. Cessation and reversals of large-scale structures in square rayleigh-bénard cells. *Journal of Fluid Mechanics*, 877:922–954, 2019.
- [18] C. Cercignani. The Boltzmann Equation. Springer, 1988.
- [19] Q. Chen, S. Chen, and G. L. Eyink. The joint cascade of energy and helicity in three-dimensional turbulence. *Physics of Fluids*, 15(2):361–374, 2003.

- [20] S. Chibbaro, L. Rondoni, and A. Vulpiani. *Reductionism, emergence and levels of reality.* Springer, 2014.
- [21] A. J. Chorin. On the convergence of discrete approximations to the navier-stokes equations. *Mathematics of computation*, 23(106):341–353, 1969.
- [22] S. Ciliberto and C. Laroche. An experimental test of the gallavotti-cohen fluctuation theorem. Le Journal de Physique IV, 8(PR6):Pr6-215, 1998.
- [23] P. Constantin. Some open problems and research directions in the mathematical study of fluid dynamics. In *Mathematics unlimited—2001 and beyond*, pages 353– 360. Springer, 2001.
- [24] P. Constantin and C. Foias. Navier-stokes equations. University of Chicago Press, 1988.
- [25] V. Dallas, S. Fauve, and A. Alexakis. Statistical equilibria of large scales in dissipative hydrodynamic turbulence. *Physical review letters*, 115(20):204501, 2015.
- [26] V. Dallas, K. Seshasayanan, and S. Fauve. Transitions between turbulent states in a two-dimensional shear flow. *Physical Review Fluids*, 5(8):084610, 2020.
- [27] M. De Pietro, L. Biferale, G. Boffetta, and M. Cencini. Time irreversibility in reversible shell models of turbulence. *European Journal of Physics E*, 41:48, 2018.
- [28] B. Dubrulle. Beyond kolmogorov cascades. Journal of Fluid Mechanics, 867, 2019.
- [29] D. J. Evans, E. G. D. Cohen, and G. P. Morriss. Probability of second law violations in shearing steady states. *Physical review letters*, 71(15):2401, 1993.
- [30] D. J. Evans and G. Morriss. Statistical mechanics of nonequilibrium liquids. Cambridge University Press, 2008.
- [31] G. L. Eyink and K. R. Sreenivasan. Onsager and the theory of hydrodynamic turbulence. *Reviews of modern physics*, 78(1):87, 2006.
- [32] U. Frisch. Turbulence. The legacy of A.N Kolmogorov. Cambridge, University press, 1995.
- [33] D. Fuster. An energy preserving formulation for the simulation of multiphase turbulent flows. *Journal of Computational Physics*, 235:114–128, 2013.
- [34] G. Gallavotti. Extension of onsager's reciprocity to large fields and the chaotic hypothesis. *Physical Review Letters*, 77(21):4334, 1996.
- [35] G. Gallavotti. Dynamical ensembles equivalence in fluid mechanics. *Physica D: Nonlinear Phenomena*, 105(1-3):163–184, 1997.
- [36] G. Gallavotti. Foundations of fluid dynamics. Springer Science & Business Media, 2013.
- [37] G. Gallavotti. Nonequilibrium and irreversibility. Springer, 2014.
- [38] G. Gallavotti. Nonequilibrium and fluctuation relation. Journal of Statistical Physics, pages 1–55, 2019.
- [39] G. Gallavotti and E. G. D. Cohen. Dynamical ensembles in nonequilibrium statistical mechanics. *Physical review letters*, 74(14):2694, 1995.
- [40] G. Gallavotti and E. G. D. Cohen. Dynamical ensembles in stationary states. *Journal of Statistical Physics*, 80(5-6):931–970, 1995.
- [41] G. Gallavotti and V. Lucarini. Equivalence of nonequilibrium ensembles and representation of friction in turbulent flows: the lorenz 96 model. *Journal of Statistical Physics*, 156(6):1027–1065, 2014.
- [42] G. Gallavotti, L. Rondoni, and E. Segre. Lyapunov spectra and nonequilibrium ensembles equivalence in 2d fluid mechanics. *Physica D: Nonlinear Phenomena*, 187(1-

4):338-357, 2004.

- [43] M. Germano. Turbulence: the filtering approach. Journal of Fluid Mechanics, 238:325–336, 1992.
- [44] T. Gotoh, D. Fukayama, and T. Nakano. Velocity field statistics in homogeneous steady turbulence obtained using a high-resolution direct numerical simulation. *Physics* of Fluids, 14(3):1065–1081, 2002.
- [45] S. R. D. Groot and P. Mazur. Non-Equilibrium Thermodynamics. Dover, 1984.
- [46] W. G. Hoover. Computational statistical mechanics. Elsevier, 2012.
- [47] K. Huang. Statistical mechanics. Wiley, New York, 1963.
- [48] K. P. Iyer, J. Schumacher, K. R. Sreenivasan, and P. Yeung. Steep cliffs and saturated exponents in threedimensional scalar turbulence. *Physical Review Letters*, 121(26):264501, 2018.
- [49] K. P. Iyer, K. R. Sreenivasan, and P. Yeung. Circulation in high reynolds number isotropic turbulence is a bifractal. *Physical Review X*, 9(4):041006, 2019.
- [50] L. P. Kadanoff. Statistical physics: statics, dynamics and renormalization. World Scientific Publishing Company, 2000.
- [51] A. N. Kolmogorov. Dissipation of energy in locally isotropic turbulence. Akademiia Nauk SSSR Doklady, 32:16, 1941.
- [52] A. N. Kolmogorov. Equations of turbulent motion in an incompressible fluid. Dokl. Akad. Nauk SSSR, 30:299– 303, 1941.
- [53] A. N. Kolmogorov. The local structure of turbulence in incompressible viscous fluid for very large reynolds numbers. Cr Acad. Sci. URSS, 30:301–305, 1941.
- [54] R. H. Kraichnan. Inertial-range transfer in two-and three-dimensional turbulence. Journal of Fluid Mechanics, 47(3):525–535, 1971.
- [55] R. Kubo, M. Toda, and N. Hashitsume. Statistical physics II: nonequilibrium statistical mechanics, volume 31. Springer Science & Business Media, 2012.
- [56] P.-Y. Lagrée, L. Staron, and S. Popinet. The granular column collapse as a continuum: validity of a twodimensional navier–stokes model with a  $\mu$  (i)-rheology. *Journal of Fluid Mechanics*, 686:378–408, 2011.
- [57] L. Landau, E. M. Lifshitz, and L. P. Pitaevskii. *Statistical physics: theory of the condensed state*, volume 9. Elsevier, 2013.
- [58] L. D. Landau and E. Lifshitz. Course of theoretical physics: fluid mechanics. Elsevier, 1987.
- [59] J. L. Lebowitz. Boltzmann's entropy and time's arrow. *Physics today*, 46:32–32, 1993.
- [60] J. L. Lebowitz and H. Spohn. A gallavotti-cohen-type symmetry in the large deviation functional for stochastic dynamics. *Journal of Statistical Physics*, 95(1-2):333– 365, 1999.
- [61] M. Lesieur and O. Metais. New trends in large-eddy simulations of turbulence. Annual review of fluid mechanics, 28(1):45–82, 1996.
- [62] U. M. B. Marconi, A. Puglisi, L. Rondoni, and A. Vulpiani. Fluctuation-dissipation: response theory in statistical physics. *Phys. Rep.*, 461(4-6):111–195, 2008.
- [63] C. Meneveau and J. Katz. Scale-invariance and turbulence models for large-eddy simulation. Annual Review of Fluid Mechanics, 32(1):1–32, 2000.
- [64] G. Michel, F. Pétrélis, and S. Fauve. Observation of thermal equilibrium in capillary wave turbulence. *Physical Review Letters*, 118(14):144502, 2017.

- [65] A. S. Monin and A. M. Yaglom. Statistical Fluid Mechanics. MIT Press, Cambridge, Mass, 1975.
- [66] http://basilisk.fr.
- [67] L. Onsager. Reciprocal relations in irreversible processes.i. *Physical review*, 37(4):405, 1931.
- [68] G. Paladin and A. Vulpiani. Anomalous scaling laws in multifractal objects. *Physics Reports*, 156(4):147–225, 1987.
- [69] S. B. Pope. Turbulent Flows. Cambridge University Press, Cambridge, UK, 2000.
- [70] S. Popinet. Gerris: a tree-based adaptive solver for the incompressible euler equations in complex geometries. *Journal of Computational Physics*, 190(2):572–600, 2003.
- [71] S. Popinet. An accurate adaptive solver for surfacetension-driven interfacial flows. *Journal of Computational Physics*, 228(16):5838–5866, 2009.
- [72] L. Rondoni and E. Segre. Fluctuations in twodimensional reversibly damped turbulence. *Nonlinearity*, 12(6):1471, 1999.
- [73] D. Ruelle. Chaotic evolution and strange attractors, volume 1. Cambridge University Press, 1989.
- [74] D. Ruelle. Turbulence, strange attractors, and chaos, volume 16. World Scientific, 1995.
- [75] D. P. Ruelle. Hydrodynamic turbulence as a problem in nonequilibrium statistical mechanics. *Proceedings of* the National Academy of Sciences, 109(50):20344–20346, 2012.
- [76] P. Sagaut. Large eddy simulation for incompressible flows: an introduction. Springer Verlag, 2006.
- [77] E. Sánchez-Palencia. Non-homogeneous media and vibration theory. Springer-Verlag, 1980.
- [78] E.-W. Saw, D. Kuzzay, D. Faranda, A. Guittonneau, F. Daviaud, C. Wiertel-Gasquet, V. Padilla, and B. Dubrulle. Experimental characterization of extreme events of inertial dissipation in a turbulent swirling flow. *Nature communications*, 7(1):1–8, 2016.
- [79] X.-D. Shang, P. Tong, and K.-Q. Xia. Test of steady-state fluctuation theorem in turbulent rayleigh-bénard convec-

tion. Physical Review E, 72(1):015301, 2005.

- [80] Z.-S. She and E. Jackson. Constrained euler system for navier-stokes turbulence. *Physical Review Letters*, 70(9):1255, 1993.
- [81] V. Shukla, B. Dubrulle, S. Nazarenko, G. Krstulovic, and S. Thalabard. Phase transition in time-reversible navierstokes equations. *Physical Review E*, 100(4):043104, 2019.
- [82] Y. G. Sinai. Markov partitions and c-diffeomorphisms. Functional Analysis and its applications, 2(1):61–82, 1968.
- [83] H. Spohn. Large scale dynamics of interacting particles. Springer Science & Business Media, 2012.
- [84] K. R. Sreenivasan and R. Antonia. The phenomenology of small-scale turbulence. Annual review of fluid mechanics, 29(1):435–472, 1997.
- [85] R. Temam. Navier-Stokes equations: theory and numerical analysis, volume 343. American Mathematical Soc., 2001.
- [86] V. Valori, A. Innocenti, B. Dubrulle, and S. Chibbaro. Weak formulation and scaling properties of energy fluxes in three-dimensional numerical turbulent rayleighbénard convection. *Journal of Fluid Mechanics*, 885, 2020.
- [87] A. van Hooft, C. van Heerwaarden, S. Popinet, S. de Roode, B. van de Wiel, et al. Adaptive Grid Refinement for Atmospheric Boundary Layer Simulations. In *EGU General Assembly Conference Abstracts*, volume 19, page 7784, 2017.
- [88] H. Xu, A. Pumir, G. Falkovich, E. Bodenschatz, M. Shats, H. Xia, N. Francois, and G. Boffetta. Flight– crash events in turbulence. *Proceedings of the National Academy of Sciences*, 111(21):7558–7563, 2014.
- [89] F. Zonta and S. Chibbaro. Entropy production and fluctuation relation in turbulent thermal convection. EPL (Europhysics Letters), 114(5):50011, 2016.
- [90] See Supplemental Material at [URL] for further details and including relevant Refs. [5, 13, 17, 21, 33, 44, 56, 70, 71, 82, 86, 87].